# **Davis Equipment - Parts Contacts**

### **Brad Funkhouser**

General Manager | bfunkhouser@davisequip.com

### Mike Carder

Parts Sales | mcarder@davisequip.com

### Rachel O'Brien

Parts Sales | robrien@davisequip.com

### **Mike Hilbrands**

Parts Sales | mhilbrands@davisequip.com













































### Toll Free Parts and Service Number

Expert help is just a free call away at: 1-800-747-8300

Instant Fax Order Line

Fax in your order to our fax lines, instantly! 515-270-0117

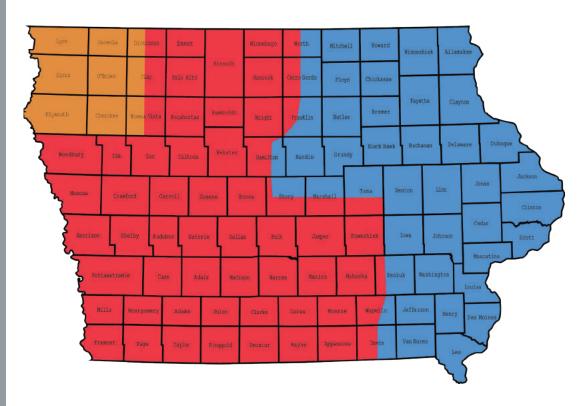
Extended In-Season Parts Hours
We offer extended hours during your busy season.

In-Season Emergency
Parts and Service

We're here to help you out, with emergency assistance at 1-800-747-8300.

Prices are subject to change without notice.

# Davis Equipment - Iowa Contacts





Zach Davis

### Joe Funkhouser

President jfunkhouser@davisequip.com Ph: 515-270-8300

### Chad Harbaugh

Territory Manager charbaugh@davisequip.com Ph: 563-543-5818

### Kevin Adams

Territory Manager kadams@davisequip.com Ph: 515-851-7149



# Davis Equipment - Minnesota & Wisconsin Contacts



# **Doyle Fertilizer Tenders**





Doyle Equipment Manufacturing Company is the global leader for quality dry fertilizer handling equipment.

The newest member to the family:

304 SS TOP AUGER TENDER

Call today for pricing!



# **Doyle Fertilizer Tenders**

### 10' Rear Discharge Tender

### Standard Features:

- (2) 165 cu. ft. compartments in 12 ga. 304 stainless steel
- 10" x 12 ga. 304 stainless-steel auger tube, and augers with 304 stainless-steel flighting and mild steel pipe
- Heavy duty 304 stainless-steel square tubing main frame
- 1.75 ton per minute discharge rate
- Stainless-steel, manually operated slide gates
- Tender with front and rear ladder
- 20 ft. hydraulically raised and lowered discharge auger, 14 foot discharge height
- Stainless-steel trailer fenders, with Doyle mud flaps
- 18.5 gallon hydraulic tank with temperature gauge, site glass, and large hydraulic filters, metal shot blasted and powder coated bright blue
- Hydraulic pump, cylinders, lines, hoses and fittings
- Roll tarp with stainless-steel end caps
- D.O.T. approved lights, tail and marker
- Factory assembled & tested



### 16' Rear Discharge Tender

### Standard Features:

- (2) 241 cu. ft. compartments in 12 ga. 304 stainless steel
- 10" x 12 ga. 304 stainless-steel auger tube, and augers with 304 stainless-steel flighting and mild steel pipe
- Heavy duty 304 stainless-steel square tubing main frame
- 1.75 ton per minute discharge rate
- Stainless-steel, manually operated slide gates
- -Tender with front and rear ladder
- 20 ft. hydraulically raised and lowered discharge auger, 14 foot discharge height
- Stainless-steel trailer fenders, with Doyle mud flaps
- 18.5 gallon hydraulic tank with temperature gauge, site glass, and large hydraulic filters, metal shot blasted and powder coated bright blue
- Hydraulic pump, cylinders, lines, hoses and fittings
- Roll tarp with stainless-steel end caps
- D.O.T. approved lights, tail and marker
- Factory assembled & tested

### 16' Side Discharge Tender

### Standard Features:

- (4) 129 cu. ft. compartments in 12 ga. 304 stainless steel
- Hoppers have 40 degree side slope
- 10" x 12 ga. 304 stainless-steel auger tube, and augers with 304 stainless-steel flighting and mild steel pipe
- Heavy duty mild steel square tubing main frame, with mild steel "boxed" support arm and cross braces
- 1.75 ton per minute discharge rate
- Stainless-steel manually operated slide gates
- -Tender with front and rear ladder
- 20 ft. hydraulically raised and lowered discharge auger, 14 foot discharge height
- Mild steel fenders, with Doyle mud flaps
- 18.5 gallon hydraulic tank with temperature gauge, site glass, and large hydraulic filters, metal shot blasted and powder coated bright blue
- Hydraulic pump, cylinders, lines, hoses and fittings
- Roll tarp with stainless steel end caps
- D.O.T. approved lights, tail and marker
- Factory assembled & tested



### 24' Side Discharge Trailer Tender

### Standard Features:

- (3) 258 cu. ft. compartments in 12 ga. 304 stainless steel
- Hoppers have 40 degree side slope
- 10"x 12 ga. 304 SS auger tube, and augers with SS flighting
- Heavy duty mild-steel square tubing main frame, with mild steel "boxed" support arm and cross braces
- 1.75 ton per minute discharge rate
- Stainless-steel manually operated slide gates
- -Tender with rear ladder
- 20' hydraulically raised and lowered discharge auger, 16 foot discharge height
- Mild steel fenders, with Doyle mud flaps
- Kabota 66 h.p., 4 cylinder, water cooled diesel engine
- 22 gallon steel diesel tank, metal shot blasted and powder coated safety yellow
- 52 gallon hydraulic tank with temperature gauge, site glass, and large hydraulic filters, metal shot blasted and powder coated Doyle green
- Tandem hydraulic pump
- Roll tarp with stainless-steel end caps
- 14"43# dual certified wide flange beam main frame
- 2 speed landing gear, rated at 50,000 lbs. of lift
- New Hutch 9700 under slung suspension with 3 leaf high arch spring suspension
- Rockwell 25,000 lb. outboard drums and 16.5" x 7" air brakes
- 22.5 (10) hole Hubpilot
- 255/70R22.5 16-ply radial tires

24' Rear Discharge Trailer Tender Available - Call for Details!

# **Doyle Fertilizer Spreaders**



### 5 Ton Spreader



### Standard Features:

- 14 ga. #304 stainless-steel hopper construction
- Includes front window in hopper
- 2" x 6" tubing frame
- Bolt on box to frame features allows for easy hopper removal from frame
- Heavy duty adjustable hitch
- Heavy duty tongue jack 8,000#
- Tandem 8,000# torsion style axles with 8-bolt hubs
- 14 L x 16.1 hi-speed implement rib tires
- 1" x 1" mesh type heavy duty 8" conveyor chain
- Twin dished type spinners 20 5/16" diameter with 4 adjustable stainless-steel blades standard 50' spread pattern
- Includes hydraulic cylinder to engage metal turn-clean style press wheel
- Running gear of spreaders are metal shot blasted, and coated bright blue for unmatched corrosion resistance

# **Doyle Fertilizer Spreaders**

### 6 Ton Spreader



### Standard Features:

- 14 ga. #304 stainless-steel hopper construction
- Includes front window in hopper
- 2"x 6" tubing frame
- Bolt on box to frame features allows easy hopper removal from frame
- Heavy duty adjustable hitch
- Heavy duty 4x4 tongue jack 12000#
- Tandem 8000# torsion style axles with 8-bolt hubs
- 14 L x 16.1 high speed implement rib tires
- 1"x 1" mesh type heavy duty 8" conveyor chain
- -Twin dished type spinners 20 5/16" diameter with 4 adjustable SS blades
- standard 50' spread pattern
- Includes hydraulic cylinder to engage metal turn-clean style press wheel
- Running gear of spreaders are metal shot blasted, and coated bright blue for unmatched corrosion resistance

### Standard Features:

- Heavy duty #304 stainless steel hopper construction
- Includes front window in hopper
- Bolt on box to frame feature allows for easy hopper removal from frame
- Tandem 10,000# torsion style axles with 8-bolt hubs
- 19 L x 16.1 tires
- 1"x 1" mesh type heavy duty #304 stainless steel conveyor chain 8" wide
- Conveyor is driven by press wheel, engaged and disengaged with hydraulic cylinder connected to tractor
- Utilize two sets of sprockets for conveyor rates
- Includes adjustable material divider for proper material placement on spinners to insure uniform spread pattern at all application rates, material diverter manufactured in stainless steel
- Hydraulically driven twin "dished type" spinners, 24" diameter with 4 blades per spinner standard 60' spread pattern
- Tandem 10 k highway axles
- Heavy duty 4x4 tongue jack

### 8 Ton Spreader



### 8 Ton Combo Lime & Fertilizer Spreader



### Standard Features:

- Heavy duty #304 stainless steel hopper construction
- Includes front window in hopper
- Bolt on box to frame features allows easy hopper removal from frame
- Heavy duty 4x4 tongue jack 12000#
- Tandem 10,000 # torsion style axles with 8-bolt hubs
- 19 L x 16.1 tires
- 1"x 1" mesh type heavy duty #304 SS conveyor chain-20" wide
- Conveyor is driven by press wheel, engaged and disengaged with hydraulic cylinder connected to tractor
- Utilize two sets of sprockets for conveyor rates
- Includes adjustable material divider for proper material placement on spinners to insure uniform spread pattern at all application rates, material divider manufactured in #304 stainless steel
- Hydraulically driven twin "dished type" spinners, 24" diameter with 4 blades per spinner

# **Doyle Row Crop Spreaders**



### 6 & 8 Ton Capacity Row Crop Spreader

- #304 stainless steel hopper construction
- Bolt together design, hopper to chassis
- Adjustable axle with 10-bolt oil bath hubs
- Axle adjustment from 88" to 120" centers
- (2) 380/90R-46 tires
- 1"x 1" mesh type heavy duty #304 SS conveyor chain, 8" wide
- Conveyor driven by press wheel, engaged and disengaged with hydraulic cylinder connected to tractor
- Hydraulically driven twin "dished" spinners, 24" diameter with
- 4 blades per spinner, specially designed for extremely accurate broadcasting of spreader



### Big Shot Row Crop

- 102-1/4" wide, #304 stainless steel hopper construction
- 88" 120" adjustable tire widths (2 different models)
- Hoppers available in 11'thru 14' lengths
- 30" wide belt over chain, heavy duty pintle chain, 3/8" thick cross bars with multi-ply belt
- Double PWM valves for belt and spinner control
- Extra heavy duty 6:1 reducer spur gear conveyor drive (high efficiency-low maintenance)
- Standard with 24" dual disc dished spinners, mounted on #304 stainless steel undercarriage
- "Easy-set" fully adjustable material divider which allows fine adjustment in spread pattern (fertilizer or lime)

# **Doyle Conveyors**



### Standard Features:

- Heavy duty 7 ga. #304 stainless steel conveyor frame
- 30" wide, 3-ply, 330# smooth top rubber belting
- 12'-6" discharge height
- 4" heavy duty troughing rollers and straight rollers with sealed bearings
- Automatic hydraulic belt tensioners
- Kubota V1505T 45hp. turbo diesel engine
- Heavy duty gear box drive
- Super single flotation tires
- Low profile intake hopper



# Standard Features: • 35' overall length, with a 10' horizontal section, and a 25' incline section • 13'-6" discharge height • #304 stainless steel conveyor, with powder coated mild steel tubing undercarriage (SS optional) • 24" wide Crescent top belt, with stainless steel lacing • 20 HP Honda gas engine drive • Up to 150 tons per hr. discharge rate (based on 60 lb. per cu. ft. material) • Square tubing style take- up assemblies

# The World Depends on DOYLE

# Fertilizer Blending and Handling Equipment



### Autobatch Blend Systems

Automate your fertilizer blending operations with a Doyle Autobatch Blend System. Increase accuracy, speed and efficiency.

Improve inventory control, by capturing the actual weight of each product in the blend, or with straight product direct load out.

The system reduces operator fatigue by allowing them to operate the system from the loader with an iPad.

By utilizing 36" product conveyors this is one of the fastest systems available for blending large volumes of fertilizer, or the blend drum can be bypassed to provide for loading unblended product directly to trucks.

Doyle's AUTOBATCH® Blend System will integrate with most agronomy and accounting software programs.

- Operate either a rotary or vertical blender with one or more hopers from the loader
- Impregnation units can also be operated from the loader
- Each time a product is added to a hopper, the operator can "capture" the weight of the product on the iPad
- Orders can be sent to the iPad from customer's accounting software
- Software integration: When an order is complete, the scale weights for each product are sent back to the customer's software to:
  - A) Generate load tickets
  - B) Product is deducted from inventory
  - C) Loads are ready for invoicing
  - D) Can be utilized in feed mills, for polymers, and most bulk blended products



Improve inventory control

Lessens operator fatigue from getting on and off the loader

Faster quality blending

Multiple hopper systems - Legal for trade. No truck scale required.



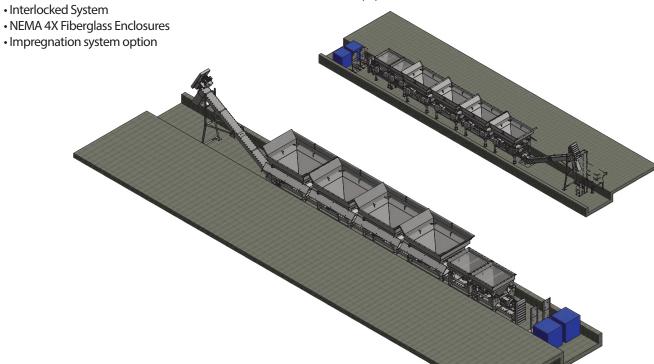
### Declining Weight Blend System

The Doyle Declining Weight Blend System uses a High Capacity Stainless Steel "Flat-Wire Chain" Metering System.

The system reduces operator fatigue by allowing them to operate the system from the loader with an iPad, or the system can be operated from a control room desk top computer.

Declining weight bins and micronutrient hoppers features include:

- Stainless Steel Heavy Tubular Support Frame
- Shaft Mounted Gear Reducer Drive
- Variable Frequency Drive System
- Stainless Steel Rice Lake 4 Load Cell System
- Doyle's Operating and Blending Software written and serviced by Kahler Automation
- Software Integration option with most major agronomy and accounting software
- Main Disconnect Panel, Breakers and Motor Starters for all 3-Phase Equipment with Resettable Overloads





### **DOYLE 24 TON DIRECT DRIVE ROTARY BLENDER**

STANDARD FEATURES INCLUDE THE FOLLOWING:

- •120" DIAMETER BLENDER DRUM
- •3/16" #304 STAINLESS STEEL DRUM AND FLIGHT CONSTRUCTION
- •BLENDER FRAME 6" X 6"X 3/8" MILD STEEL TUBING FRAME CAPPED ALL ENDS
- •125 HP. TEFC 3-PHASE MOTOR
- ●P7300 ZF INDUSTRIES PLANETARY DRIVE GEAR REDUCER
- •HEAVY DUTY GREASEABLE TRUNION WHEELS
- MACHINED CASTER RING (100% ROUND)
- •# 304 STAINLESS STEEL HEAD IN DRUM WITH STAINLESS STEEL INTERFACING GUSSETS
- •INCLUDES DISCHARGE CHUTE
- •INCLUDES 28" DIAMETER STAINLESS STEEL INTERNAL AUGER, PIPE AND FLIGHTING OPTIONAL 304-STAINLESS STEEL FRAME

### 24 TON ROTARY WITH AUTOBATCH® SYSTEM





# Simonsen Flow-Max Top Auger Tenders

### Truck and Trailer Mounted

The top auger tender offers a number of advantages for fertilizer handling and transportation!

### **Durability**

409 or 304 stainless-steel hopper construction, auger tubing and flighting combined with heavy-duty frame construction, with maximum bracing, struts and heavy-duty hydraulics set the standard quality.

### Flexibility

Increased unloading height, as high as 20' off the ground.

### Efficiency

A steep, 40-degree side slope on each of the compartment walls means fast, complete unloading, virtually eliminating material bridging. The durable 10-13-10 auger system is powered by direct drive hydraulic motors with no chains or sprockets. All hydraulic controls are located conveniently at the rear of the tender on the fender. The augers system makes quick work of delivering the materials to their destination.

### Versatility

The top auger unloading system which allows the operator to unload into multiple compartment fertilizer applicators by simply swinging the auger instead of moving the truck. The auger rotates a full 270 degrees.





### **Specifications**

- Augers are 10" bottom, 13" vertical, 10" discharge.
- All augers have stainless steel tube and flighting.
- Maximum unloading height with standard height bodies is 20"-6"
- Overall height with standard height bodies:
- Truck mount with 40" truck frame height (body height 112") overall height 12'-8"
- Trailer mount with 40" trailer frame height (body height 113.5") overall height 12'-9.5"
- Delivery auger length 15'.
- Hydraulic controls for all bodies are at the left rear.
- Unloading rate up to 3500 lbs. per minute.
- Available in 16-18-24 ton models with 2, 3 or 4 compartments.

# **GSI InterSystems Fertilizer Solutions**

# **FULL SITE EQUIPMENT SOLUTIONS**

BEST CUSTOMIZED BLENDS. SHORTEST WAIT TIMES.
BETTER BOTTOM LINE.

Unequaled Mixing Efficiency

### **DUAL SHAFT HORIZONTAL BLENDER**

Engineered by Scott Equipment specifically for GSI. 4- and 8-ton blenders utilize twin-shaft paddle agitators to offer a high rotation mixing action in combination with an end-to-end conveyance, resulting in shorter cycle times and better repeatability. Cycle times are as low as 30 seconds for a 4-ton batch; as low as 45 seconds for 8-ton.

Blended nutrients are discharged through full-width drop bottom discharge gates ("Bombay doors") which eliminate leakage and promote clean operation. An oversized intervent system allows for dust-free air exchange between the mixer and surge hopper.



### **NEW FERTILIZER PLOW**

### LIGHTER, SMALLER, MORE COST-EFFECTIVE

Save money with no loss in capacity. By maintaining an even pile peak, the new plow is 20-30% more efficient than a drag conveyor. Eliminates product pile voids between gates. Three belt-cleaning wipers eliminate waste .

### **New Installations:**

Nearly 70% lighter than a tripper, significantly reducing the point load (an important factor for fabric buildings.) Smaller footprint requires a smaller head-house and is installed closer to a building's endwalls (more product/same space!)

### **Update Existing System:**

Compared to a drag conveyor, this plow requires less maintenance and is less expensive. Increase your capacity within existing cavity!

### **BLENDING TOWERS:** RELIABLE, FLEXIBLE, LONG-LASTING

In addition of up to 300 tons of storage in customizable stainless steel major and minor bins, all GSI InterSystems blending systems include: blender bypass, re-elevate, impregnation, and galvanized support structures.

### **TRIED & TRUE**

### STANDARD

SINGLE WEIGH HOPPER

Up to 18-ton capacity weigh hopper

Up to 18-ton vertical tapered auger blenders

Largest two-stage gates in the industry

2nd lane wholesale spout

### FASTER BLEND & LOAD

### RETAIL

DOUBLE WEIGH HOPPER HORIZONTAL BLENDER

Two 4-ton or 8-ton weigh hoppers

4-ton or 8-ton paddle high speed, high quality, high efficiency blender

8-ton or 16-ton surge

2nd lane wholesale

### INDUSTRY FIRST

### HYBRID: RETAIL & WHOLESALE

TRIPLE WEIGH HOPPER

Three weigh hoppers:
Two 16 or 18-ton and
One 5-ton for micros

Retail and Wholesale built into one tower

Blend and Wholesale simultaneously to two lanes without sacrificing speed



### **ENGINEERED TO ORDER**

### OUOTE

Every successful project begins with an accurate quote, offering the best solutions based on your specifications.

### **PLAN & DESIGN**

Our in-house mechanical and structural engineers design each project based on the needs of the customer and aren't limited by a catalog of equipment or a standard site layout. Regular communication with customers and contractors keeps everyone on the same page.

### MANUFACTURING & DELIVERY

Our state-of-the-art facility is packed with the latest technology and automation ensuring the highest quality equipment. A dedicated Project Manager shepherds each piece through manufacturing and delivery, supporting the millwright and contractors.

### INSTALLATION

Equipment is delivered to the site, tagged and staged to simplify the installation process.

### COMMISSIONING

Your Project Manager is available and on-site during installation and commissioning.

### SUPPORT

Once a site is up and running, our team stands ready to assist with any questions, needed parts and maintenance.



# **GSI InterSystems Fertilizer Solutions**



### More Product in Bins at No Extra Cost

The fully-enclosed load-shoe of the Open Belt Conveyor allows the tail section to be positioned outside the building. The plow can be closer to the end wall for a tighter discharge point.

### **Improved Access**

The OBC's gravity take-up box can be positioned anywhere along the conveyor.



### **Cleaner Operation**

Perforated and hinged floor of Enclosed Belt Conveyor eases maintenance and cleaning. In today's rapidly changing ag market, operations with the most flexibility to adapt to end-user requirements and volatile market conditions win. The current standard isn't going to cut it for forward-thinking agricultural retail and commercial co-ops. By selecting GSI's InterSystems' brand of engineered-to-order heavy-duty fertilizer processing equipment, you're making the bold choice to go beyond what's expected. And, you're choosing to get your customers loaded and back in the field faster with the high-quality blends they demand.

# Unequaled Mixing Efficiency 8-TON DUAL SHAFT HORIZONTAL BLENDER

Cycle times are shorter and blends remain consistent from batch to batch.

### **Strong Support**

Standard elevator support tower eliminates the use of inadequate guy wires

### **Option Rich**

Available options include: rack-and-pinion clean-out gates, magnets (receiving), shovel pockets for clean-up, and hazard-monitoring package.



GSI's patented design removes cross-bracing and promotes quick installation. The seismic and environmental variables of each site are analyzed prior to final design. Beams are hot dipped galvanized steel.

# **GSI InterSystems Fertilizer Solutions**





### **GAME CHANGER.**

NEW FERTILIZER PLOW WINS WITH LIGHTER, SMALLER AND MORE COST-EFFECTIVE DESIGN.

GSI's InterSystems brand has introduced a new fertilizer plow that can replace a standard tripper, is lighter, smaller and more cost-effective with no loss in capacity. And, by maintaining an even pile peak, it is 20-30 percent more efficient than a drag conveyor by eliminating the voids in the product piles between gates.

The fertilizer plow requires a smaller building head-house, offering further savings in the construction of new processing facilities.

The plow can also offer a competitive advantage by replacing fill conveyor systems in existing fertilizer plants, as was the case at the North Central Grain Cooperative in Bisbee, North Dakota.

Joe Kremer, North Central Grain's agronomy division manager, said the plow operates at 950 tons per hour, compared to 200 tons with the plant's previous drag conveyor. "It's really fast and can handle everything we throw at it," he said. "It's been a very efficient addition to our operation." Kremer noted the facility also operates a tripper conveyor housed in a new building recently added to the plant. The plow, he said, costs about one-third of the tripper, which required a much larger space and increased the cost of the expansion project by over \$300,000.

# NH, Tanks & Wagons

### **Product Specs**

- Custom sizes available upon request
- Standard 1-1/2" liquid withdraw valve(s)
- Standard stainless steel float gauge
- All tanks equipped with heavy-duty base legs
- 41" & 46" diameter tanks are powder coated
- 60" & 72" diameter tanks are liquid painted
- Conforms to the latest edition and addenda of the ASME code for pressure vessels, Section VIII, Division 1. Complies with ANSI K61.1-1999
- Registered with the National Board



Tanks sold in 1,000 Gal • 1,465 Gal, • 2,000 Gal. • 3,000 Gal. sizes.





Eye Wash Container Our tanks are equipped with permanently attached stainless steel brackets to accommodate top and side mount eye wash container and safety kit (sold separately).

Grab Bars Grab bars welded to both sides of roll guard for stability when filling tank.











# Dalton Ag Products - Wagons

Dalton's heavy duty running gears feature a walking tandem rear axle for smother towing and greater stability while minimizing compaction. The gooseneck design minimized the turning radius along with spring lift assist and extendable tongue making for easier hookups. Dalton's NH<sub>3</sub> tank wagon is also



available in single axle. Models available to accommodate twin 1,000 gallon tanks up to a single 3,000 gallon tank.



### WN Series Wagons

### Specifications:

- Fifth wheel type reach pole trailer
- Available w/ adjustable axle or non-adj. axle
- 2" spindles on 1300 Wagon Series
- Heavy 2.5" spindles on 1600 Wagon Series
- Front & rear axles are made of 3"x5" tubing on 1300 Wagon Series
- Rear hitch & wheels: 15x10x6 bolt are standard 16x11x8 - bolt on 1800 Wagon Series

Front & rear axles made of 4"x6" steel tubing on 1600 Wagon Series

- Standard trailer is equipped w/ two front bolster springs and block on rear bolster
- 13' turning radius
- 17" axle clearance
- 6 leaf spring 4000#
- 100, 1,450 & 2,000 gallon models available

### **WNDT Series Wagons**

### Specifications:

- Frame made of 6x4 rectangular tube
- Tank mounting bracket made of reinforced heavy channel
- Cross axle tube made of 6x4x3/8 rectangular tube
- Tandem walking rear axle
- Expandable metal deck
- Tread plate steps
- 8-bolt hubs & spindles
- Length = 25' including tongue
- Width = 114" with 14L Tires
- Track Width Front = 60"
- Track Width Back = 97"
- Weight with (2) 11Lx8 ply and (4) 14L
- x 12 ply tires less tank = 3060#

### WNDT-GN Series Wagons

### Specifications:

- 60" front track
- 97" rear track on 1000 GN
- 102" rear track on 1450 GN
- 93" rear track on 2000 GN
- 93" rear track on 3000 GN
- Safety chains
- Plumbing kit
- Helper lift assist on tongue
- Fifth wheel assembly
- 425/255 tries mounted on 22.5x13.5 8-bolt wheels
- Powder coat paint

### Options:

- 2-wheel brakes
- 4-wheel brakes
- 120" rear track
- 90" front & rear track
- Hose holder
- Extendable tongue

# **Dalton Ag Products - Spreaders**

# **Mobility Row Wide Spread Combo Crop Spreaders**





### **Features**

- NEW FOR 2024 Bolt on Box
- Powder Coated SS Hopper
- Roll Tarp with SS End Caps
- 24" Diameter Spinners
- 24 Month Warranty

WIDE SPREAD SERIES SPREADER SPECIFICATIONS					
FEATURES	MOBILITY 600	MOBILITY 800	MOBILITY 1000	MOBILITY 1200	
Capacity (Weight)	6 Tons	8 Tons	10 Tons	12 Tons	
Hopper Length	120″	120″	152″	152"	
Hopper Width	93″	93″	102″	102"	
Hopper Capacity (Volume)	200 cu. ft.	270 cu. ft.	335 cu. ft.	400 cu.ft.	
Overall Length	230"	230"	263"	263"	
Overall Height	107"	120″	102"	128" (floaters)	
Overall Width	96"	96"	121"	128"	
Ground Clearance	45" under Spinners 37" under Frame	45" under Spinners 37" under Frame	48" Under Spinners 38" Under Frame	48" Under Spinners 38" Under Frame	
Spread Pattern	Up to 90'	Up to 90'	Up to 90'	Up to 90'	
Hopper Construction	409 Stainless Steel	409 Stainless Steel	409 Stainless Steel	409 Stainless Steel	
Spinner Drive System	540/1000 PTO: Standard Tractor Hydraulic: Optional	540/1000 PTO: Standard Tractor Hydraulic: Optional	Tractor Hydraulic: Standard	Tractor Hydraulic: Standard	
Spinners	Dual Gearbox Driven	Dual Gearbox Driven	Dual Gearbox Driven	Dual Gearbox Driven	
Hitch	HD Clevis: Standard CAT4 Bull Pull: Optional	HD Clevis: Standard CAT4 Bull Pull: Optional	82" - 120" Adjustable	82" - 120" Adjustable	
Axle	72" - 120" adjustable	80" - 120" adjustable	CAT4 Bull Pull	CAT4 Bull Pull	
Conveyor Drive	2 SPD Ground Drive or Hydraulic	2 SPD Ground Drive or Hydraulic	Hydraulic	Hydraulic	
SRT Roll Tarp	Standard	Standard	Standard	Standard	
Tires & Wheels	320/90/R42	380/90/R46	380/90/R46 Duals: Optional Floaters: 850/50 R30.5 optional	VF 380/90/R46 Duals: Optional Floaters: 850/50 R30.5 optional	
Light Kit	Standard	Standard	Standard	Standard	
Variable Rate Ready	Optional	Optional	Standard	Standard	
Scale Kit with Monitor	Optional	Optional	Optional	Optional	
Standard Powder Coat Paint Colors	White	White	White	White	
Warranty	24 Months	24 Months	24 Months	24 Months	

# Dalton Ag Products - Spreaders

# **Mobility Row Wide Spread Combo Crop Spreaders**









# **Lime & Fertilizer Combo Spreaders**



MODELS: C220 C300

# **Dalton Ag Products - Spreaders**

# **X2** Series Dual Product Spreader





### **Features**

- Powder Coated SS Hopper
- Roll Tarp with SS End Caps
- Bin Camera system w/Monitor
- 24" Spinners
- Variable Rate ISO Ready
- 24 Month Warranty







X2 SPREADER SPECIFICATIONS				
FEATURES	X2 1055	X2 1064		
Bin Configurations	50/50	60/40		
Compaite (Wainbt)	10,000 lbs. Front Bin	12,000 lbs. Fron Bin		
Capacity (Weight)	10,000 lbs. Rear Bin	8,000 lbs. Rear Bin		
	76 1/8" Front Bin	93" Front Bin		
Hopper Length	100 3/8" Read Bin	83 5/8" Rear Bin		
Hopper Width	93"	93"		
Hopper Capacity	166.67" Ft.3 Front Bin	203.67" Ft.3 Front Bin		
(Volume)	166.67" Ft.3 Rear Bin	139.13" Ft.3 Rear Bin		
Overall Length	286"	286"		
Overall Height	120″	120″		
Overall Width	96"	96″		
Ground Clearance	45" under spinners	45" under spinners		
Ground Clearance	37" under frame	37" under frame		
Spread Pattern	Up to 90'	Up to 90'		
Hopper Construction	409 Stainless Steel	409 Stainless Steel		
Spinner Drive System	Tractor Hydraulic	Tractor Hydraulic		
(PMW Valve)	Tractor Frydraulic	·		
Spinners	Dual Gearbox Driven	Dual Gearbox Driven		
Jack	5,000 lbs.	5,000 lbs.		
Hitch	CAT4 Bull Pull	CAT4 Bull Pull		
Axle	80"- 120" adjustable	80"- 120" adjustable		
Conveyor Drive (PMW Valve)	Hydraulic	Hydraulic		
SRT Roll Tarp	Standard	Standard		
•	380/90 R46; Standard	380/90 R46; Standard		
Tires & Wheels	Duals: Optional	Duals: Optional		
	Floaters 850/50 - 30.5: Optional	Floaters 850/50 - 30.5: Optional		
Light Kit	Standard	Standard		
Variable Rate ISO Ready	Standard	Standard		
Two Camera System				
w/10" Monitor	Standard	Standard		
Back Up Camera Optional		Optional		
Scale Kit with Monitor	Optional	Optional		
Standard Powder Coat	White	White		
Paint Colors				
Warranty	24 Months	24 Months		

### **Precision Tank**



Precision Tank offers the industry's broadest line of storage and field-use tanks. Our team of welders and construction technicians take pride in their workmanship. Tanks are welded externally and internally, so you see the quality in every weld.

### **Fiberglass Tanks - Features & Options**

- Fiberglass tanks are designed to eliminate the effects of fertilizer & chemical corrosion, providing long-term performance. All Precision fiberglass tanks come with a 3-year warranty.
- Isophthalic polyester resin is used throughout our standard tanks. Vinyl ester resin is also offered, for harsh environmental storage installations.
- The final gel coat exterior has the best resistance to ultraviolet light, and will last the entire tank life – no more repainting like mild steel tanks.
- · 24" manhole and cover is standard on all tanks.
- 3" or 4" outlets and vents are available, depending on tank size and customer requirements.
- Fiberglass tanks are 60% lighter and have a higher strength-to-weight ratio than steel tanks

Tank Sizes Available		
15,0	000 gallor	ns
20,0	000 gallor	ns
25,0	000 gallor	ns
30,0	000 gallor	ns



- Bulk Chemical Storage Tanks.
- N-Serve Bulk Chemical Storage Tanks.
- Stainless Steel Nurse Tanks.
- Vertical Mild Steel Storage Tanks.
- Vertical Mild Steel Cone Bottom Tanks.
- Mini Bulk Chemical Tanks.
- Mini Bulk N-Serve Tanks.



### Standard-Nurse

- Sump with 2" outlet
- 48"V sump w/ 2" outlet
- Tank Baffle
- 1.5"-2" stainless sparger pipe
- Mild steel banded skid
- Mild steel weld-on skid
- · Stainless steel weld-on skid
- Box Sump with 2" or 3" outlet
- 36" or 96" or 144" V Sump w/ 3" outlet





### Bulk Chemical Vertical Cone

The vertical storage tanks are available in either a flat bottom (FB) or a cone bottom (CB). Chemical storage tanks are also available in horizontal (HZ) designs.

All chemical storage tanks are constructed of type 304 stainless steel with a #4 finish, and manufactured with openings and fittings as specified by the customer.



# **Agri-Cover**



# AGRI-COVER® TARPS MADE TO LAST!



### **SRT-2**<sup>™</sup> Spool Roll Tarp

The SRT-2 is the original Spool Roll Tarp system and is highly recommended in the fertilizer industry for boxes under 24'. The unique constant tension system allows you to safely roll it in windy conditions. As a manual tarp, the flex drive and telescoping handle allows the operator to roll the tarp open or closed from a stationary position. Add the electric option now to give your operators safety and efficiency. Available in GV and Aluminum for non-fertilizer applications.





# **EZ-LOC®**Roll-Tarp System

EZ-LOC Stainless Roll Tarp is available on boxes up to 53' and gives you some options the competition does not offer; 14" deep caps for more tarp coverage on top, no weld end caps, tarp attached to roll tube with rope in channel for tighter fit, and lots of stainless steel components to stand the test of time. Add the electric option now for safer and more efficient operation.



# **AUTOLOCK**



The AutoLock Dual Drive tarp system is a premium electric tarp with a 3" extruded aluminum roll tube that helps roll the tarp in windy conditions. The Dual Tension System mounted to the side of the box keeps constant tension during all points of travel and leaves the back of the trailer open for a rear discharge unit on tender trailers. Stainless Steel end caps are optional.

Tarp, meet motor. Convert your side locking semi tarp system into electric with the Roltec™ Electric Tarp Conversion. This system makes tarping easy, saves time & money and is safer to operate. The all-new Roltec™ system is expertly engineered to keep your tarp rolling with ease from the

comfort of your cab.

### **ROLTEC**<sup>™</sup> Electric Tarp Conversion



# Case IH Nutri-Placer 930 Pull-Type Applicator



### **NUTRI-PLACER 930 PULL-TYPE FERTILIZER**

Available on a rugged 4-by-6-foot frame and in five widths ranging from 27.5 to 47.5 feet, the Nutri-Placer 930 has proven ground-engaging components for optimal anhydrous ammonia placement. From the hydraulic single-point depth control to double fold wing cylinders and radial tires, the Nutri-Placer 930 easily moves from field to field, helping you cover more acres efficiently.

NUTRI-PLACER	930 SERIES				
MODEL	27.5 FT. (8.4 M)	32.5 FT. (9.9 M)	37.5 FT. (11.4 M)	42.5 FT (12.2 M)	47.5 FT (14.5 M)
Frame Style			Pull-type		k % %
Row Spacing (Shank)	15 in., 20 in., or 30 in.				
Row Spacing (HSLD)	30 in. (76 cm)				
Main Frame & Wing Tubing			4 in. $\times$ 6 in. double-rank (10 cm $\times$ 15	cm)	
Pull Frame	A-Frame 4 in. × 10 in. tubes (10.1 cm × 25.4 cm)				
Fold Type	7,070,000,000,000,000,000,000,000,000,0	Single fold	1	Double fold	
Transport Height	10 ft. 6 in. (3.2 m)	12 ft. 4 in. (3.7 m)	13 ft, 10 in. (4.2 m)	13 ft. 6 i	n. (4,1 m)
Transport Width	16 ft. 10 in. (5.1 m)		18 ft. 6 in. (5.6 m)		
Main Transport Wheels (Shank)	Standard single — 12.5L×15 F1 (8-bott); Optional single — 320.7OR15 radial (8-bott); Optional walking tandem — 11L×15 F1 (6-bott); Optional walking tandem — 280.7OR15 (6-bott)			Standard single – 340/60R16.5 (8-bolt); Optional walking tandem – 12.5L×15F1 (8-bolt); Optional walking tandem – 320/70R15 radial (8-bolt)	Standard walking tandem — 12.5L×15Fl (8-boll); Optional walking tandem — 320/70R15 radial (8-bolt)
Wing Wheels (Shank)	Standard Single – 9.5L×15 FI (6 bolt); Optional single – 320/70R15 radial (8-bolt) Optional walking tandem – 9.5L×15 FI (6-bolt); Optional walking tandem — 280/70R15 (6-bolt)			Standard single — 280 / 70R15 radial (6-bolt); Optional walking tandem — 9.5L × 15 FI (6-bolt); Optional walking tandem — 280/70R15 radial (6-bolt)	Standard walking tandem — 9.5L × 15 Fl (6-bolt); Optional walking tandem — 280/70R15 radial (6-bolt)
Main Transport Wheels (HSLD)	Standard single 320/70R15 radial (8-bolt); Optional walking tandem 280/70R15 radial (6-bolt)			Standard Walking Tandem	320/70R15 Radial (6-bolt)
Wing Wheels (HSLD)	Standard single 280/70R15 radial (6-bolt); Optional walking tandem 280/70R15 radial (6-bolt)			Standard Walking Tandem	280/70R15 Radial (6-bolt)
Outer Gauge Wheel	None				Pin Adjust Qty. 2-9.5L×15 stubble-resistant FI tires
Hitch	Category 3 clevis Category 3 clevis (opt. cat. 4)		Category 4 clevis (opt. cat. 5)		
Wing Flex			3 Section flex (7° Down & 16° Up)		
Engine HP Requirement (Shank)	165-220 HP	195-260 HP	225-300 HP	255-340 HP	285-380 HP
Engine HP Requirement (HSLD)	220-275 HP	260 - 325 HP	300-375 HP	340-425 HP	380475 HP
Operating Speed (Shank)	5 – 7 mph (8.0 – 11.3 kph)				
Operating Speed (HSLD)	6 – 11 mph (9.7 – 17.7 kph)				
Depth Adjustment	Single-point hydraulic				
Wheel Pivot Lubrication	Composite self-flubricating bushing				
Hinge Lubrication	Composite self-lubricating bushing				
Shank Options	Rigid Mtd., HD Spring Mtd., Rigid CS, HD Spring CS, or High Clearance Shank (HCS)				
Coulter Options (Shank)	20 in. (51 cm) coulters, 24 in. (61 cm) coulters				
Sealer Options (Shank)	14 in. (36 cm) spring double disk, 18 in. (46 cm) spring double disk-notched, 18 in. (46 cm) spring double disk-dull				
Rear Hitch	Outlined constant level year hitch 25,000 lb. (11,340 kg) towing canacity				
HSLD Row Unit	22.5-inch (57.4 cm) coulter, 4-degree blade angle; Cast-iron knife with carbide inserts; Walking tandem closing system with SharkTooth blade and press wheel				
Weight (Shank)	10,200 lb. (4627 kg)	11,200 lb. (5 080 kg)	14,200 lb. (6 441 kg)	15,200 lb. (6 895 kg)	16,600 lb. (7 530 kg)
Weight (HSLD)	10,500 lb. (4763 kg)	12,500 lb. (5 670 kg)	14,500 lb. (6577 kg)	15,500 lb. (7 031 kg)	17,000 lb. (7 711 kg)

# Case IH Nutri-Placer 940 Pull-Type Applicator



### **NUTRI-PLACER 940 PULL-TYPE FERTILIZER**

The Nutri-Placer 940 allows you to take control of your nitrogen application. These tough, durable applicators offer commercial quality 6-by-6-inch frames available in five widths ranging from 50 to 65 feet. Single-point depth control and a constant level rear hitch provide safe, reliable hook-up. You also get to choose from a variety of agronomically designed coulter or shank and sealer options to deliver uniform depth and sealing.

NUTRI-PLACER	940 SERIES		
MODEL	50 FT. (15.2 M)	60 FT. (18.3 M)	65 FT. (19.8 M)
Frame Style		Pull-type	
Row Spacing (Shank)	15 in. (938 cm) or 30 in. (76 cm)		
Row Spacing (HSLD)	30 in. (76 cm)		
Main Frame & Wing Tubing	6 in. × 6 in. triple-rank (15 cm × 15 cm)		
Pull Frame		T-Bone 6 in. $\times$ 10 in. tubes (15.24 cm $\times$ 25.4 cm)	
fold Type	5 Section fold, 3 section flex	7 Section fold, 5 section flex	7 Section fold, 5 section flex
ransport Height	13 ft. 9 in. (4.2 m)		
ransport Width	18 ft. 9 in. (5.7 m)		
dain Transport Wheels (Shank)	Standard walki	ng tandem $-16.1$ L $ imes16.1$ Fl (8-bolt); Optional walking tandem $-440/55$ F	R18 radial (8-bolt)
Ving Wheels (Shank)	Standard walk	ing $tandem - 12.5L \times 15FI$ (6-bolt); Optional walking $tandem - 320/70R$	15 radial (6-bolt)
dain Transport Wheels (HSLD)	Standard walking tandem - 440/55R18 radial (8-bolt)		
Ving Wheels (HSLD)	Standard walking tandem – 320/70R15 radial (6-bott)		
Ning Gauge Wheel (Shank)	None		Pin adjust 20.5—8 load range D (Outer wings only)
Ving Gauge Wheel (HSLD)	None Pin adjust 20.5—8 load range		nge D (inner & outer wings)
litch	Category IV/V Category IV/V		Category IV/V
Ving Flex	5 Section flex (inner wings - 20 degrees up & 9 degrees down; outer wings - 7 degrees up and down)		es up and down)
ngine HP Requirement (Shank)	300-460 HP	360-550 HP	390-598 HP
ngine HP Requirement (HSLD)	315-500 HP	375-600 HP	405-650 HP
perating Speed (Shank)	5-8 mph (8.0-12.9 kph)		
Operating Speed (HSLD)	6—11 mph (9.7—17.7 kph)		
Depth Adjustment	Single-point hydraulic		
Wheel Pivot Lubrication	Composite self-lubricating bushing		
Hinge Lubrication	Composite self-lubricating bushing		
Coulter Options	24 in. (61 cm) coulters		
Shank Options	HD Spring Mounted or High Clearance Shank (HCS)		
ISLD Row Unit	22.6-inch (57.4 cm) coulter; 4-degree blade angle; Cast-iron knife with carbide inserts; Walking tandem closing system with SharkTooth blade and press wheel		
Sealer Options	18 in. (46 cm) Spring double disk-notched, 18 in. (46 cm) Spring double disk-dull		
Weight (Shank)	21,150 lb. (9752 kg)	22,500 lb. (10 206 kg)	23,000 lb. (10 433 kg)
Weight (HSLD)	23,600 lb. (10705 kg)	26,800 lb. (12 156 kg)	28,000 lb. (12 700 kg)
Rear Hitch	Optional constant level rear hitch 25,000 lb. (11 340 kg) towing capacity		

# Case IH HSLD Pull-Type Applicator



### WHERE PRODUCTIVITY MEETS PERFORMANCE.

- The Nutri-Placer HSLD places nutrients up to 6 inches deep in the root zone—when and where crops need it most
- New 22.6-inch single coulter cuts through residue with minimal soil disturbance for improved nutrient retention
- Industry's highest speed capability provides increased acres per hour, lower tractor hours and reduced fuel consumption
- Cast-iron components and reduced maintenance keep you in the field.

### CREATE THE PERFECT FIELD FINISH.

- Cuts through heavy residue without plugging even at high speeds and in tough, fast-changing conditions
- In Case IH field testing, the Nutri-Placer HSLD provided better residue cover, significantly fewer clods and reduced lateral soil movement compared with competitive coulter-style applicators
- Uniform surface finish preserves valuable ground cover in highly erodible land and heavy, no-till corn conditions
- Improves soil and moisture retention to reduce run-off and maximize crop uptake

### LOW SOIL DISTURBANCE.

- Preserves valuable ground cover in highly erodible land and heavy, no-till corn conditions
- Provides the opportunity for fall, preplant or earlier side-dress applications
- In Case IH field tests, preserved greater amounts of residue, reduced lateral soil movement and produced smaller berms compared with the leading coulter-style applicator competition
- Superior field finish increases nutrient uptake, minimizes runoff and delivers higher returns

### Available in:

11 | 13 | 15 | 17 | 19 | 20 | 24 | 26

row pull-type applicators.

# Case IH Pull-Type Applicator

### MAXIMUM PRODUCTIVITY, MINIMAL SOIL DISTURBANCE.

Capable of speeds up to 11 mph, the Nutri-Placer 930 fertilizer applicator with new High-speed Low Disturbance (HSLD) coulter helps you cover acres fast and efficiently. And this increased productivity is matched with superior agronomic performance. In field testing, the HSLD coulter provided better residue cover and a more level surface finish than other coulter-style applicators available — properly sealing nutrients to lock in each crop's profit potential.



#### SINGLE-DISK COULTER DESIGN

- Places nitrogen in the root zone up to 6 inches deep when and where crops need it the most
- Cuts through heavy crop residue without plugging even at high speeds

### HIGH SPEED, GREATER PRODUCTIVITY

- Increases your acres per hour and return on investment:
  - · Case IH recommended max, speed 11 mph; 15-coulter opener HSLD covers 42.5 acres per hour

while right and left coulter positioning

delivers accuracy down to each

individual row.

#### LOW SOIL DISTURBANCE

- Preserves valuable ground cover in highly erodible land and heavy, no-till corn conditions
- Provides the opportunity for fall, preplant and earlier side-dress applications
- In Case IH field tests, preserved greater amounts of residue, reduced lateral soil movement and produced smaller berms compared with the leading coulter-style applicator competition
- Superior field finish increases nutrient uptake, minimizes runoff and delivers higher returns

#### RIGHT PLACE, RIGHT TIME

- Proud partner of the 4R Nutrient Stewardship initiative
- Promotes best management practices to achieve cropping system goals while minimizing field-nutrient loss and maximizing crop uptake
- The Nutri-Placer 930 HSLD embodies the 4R approach to nutrient stewardship by:
  - · Applying the right fertilizer source



The Nutri-Placer 930 HSLD row unit features the durability, productivity and agronomic performance you can depend on to make the most of every acre, every application.



and protection of fertilizer tubes

Beaver Tail design with tungsten carbide weld aids in sealing

A separately replaceable, extra-long

The SharkTooth® blade and walking tandem press wheel firm the soil as the implement rolls through the field. This system works on a pivot to closely follow disturbance. No-tools-required spring down pressure and pivot range adjustments make changes quick and easy.






### **ADDITIONAL FEATURES**

- Radial tires: handle higher loads and float over rough terrain with reduced
- El LED lighting: provides bright, reliable and safe transport
- 1 Weight kits: available to help customize the toolbar to your individual field conditions (optional)

# Case IH Pull-Type Applicator



# Case IH Pull-Type Applicator



- 23 or 25 rows for big productivity and to match 24-row planters
- Outer wings can be folded to 15 coulters to match 16-row planters
- High Capacity Jack Stand w/ 10" x 10" footprint
- · Narrow Hitch for tight turning radius
- . X-Wing Frame Fold for narrow transport width and low transport height
- Forward mounted applicator frame for easy viewing of applicator
- 5 section boom application capable
- Applicator frame mounted to parallel arms for level lifting and lowering for better fertilizer placement
- . 5 section flex with active down pressure for better fertilizer placement
- · Greaseless poly bushings in wing pivots for low

- · Frame strength and smooth gusseting for stress relief and long toolbar life
- . 3' Tank Fill easy to reach and away from any electronics
- 1650 gallon tank for more time in the field and less time filling
- . Low center of gravity tank for more stability
- · Front and Rear tank level sight gauge
- Wash tank conveniently mounted near product fill area.
- . Hydraulic drive pump for better rate control and easier rate adjustment
- · Mount provided for section and rate control valves
- High Capacity 420/80R46 tires for larger footprint and less compaction



NUTRI-PLACER 920 PULL-TYPE APPLICATOR	60 FT. (18.3 M)
Frame Style	Pull-Type
Row Spacing	30 in. (76 cm)
Number of Coulters	23 or 25
Tank Capacity	1,650 gal. (6 246 L) poly tank
Fold Type	Hydraulic X-Fold
Transport Height	13 ft. 4 in. (4.1 m)
Transport Width	16 ft, 8 in, (5.1 m)
Wing Flex	5 section (inner wing - 7 degrees up/7 degrees down; outer wings - 7 degrees up/7 degrees down)
Tire Size	Singles Qty. 2 - 420/80R46 w/ 10-bolt hub)
Wheel Spacing	120 in. (3 m)
Gauge Wheels	Qty. 4 - 20.5 x 8 pin adjust
Hitch	Category 4 clevis
Pull-Frame Tubing	Double 4 in. x 8 in.
Coulter Frame Tubing	Dual rank mainframe 4 in, x 7 in, tubing - center 19 rows; Single 4 in, x 6 in, tube - remaining rows
Crop Clearance to Tank Frame	33 in.
Crop Clearance to Toolbar Frame	24 in.
Row Unit	Coulters w/ Injectors or Knives
Wash Tank Capacity	7 gal.
Weight Empty	16,390 lbs.
Tongue Weight	6,310 lbs.
Minimum Hp Requirement	240 Engine hp
Options	Hydraulic driven pump.

# Case IH NPX2800

The NPX2800 allows you to apply the right amount of fertilizer at the right time and at the right soil location to maximize fertilizer utilization and yields.

The NPX2800 can accommodate 30, 36, 38 and 40 in. row spacings. An adjustable axle allows for 62, 72, 76 and 80 in. spacings or an optional fixed axle can be chosen for 120 in. spacing. The optional ground drive includes a 7.0 – 14 Dyna-Trak bar lug tire for improved traction, spring cushioning to protect the pump, a stainless- steel drive chain and an optional one- or two-piston John Blue pump.

For better visibility, the coulter bar and ground drive system are mounted in front of the tank. The parallel linkage system raises and lowers the coulter bar while the tank remains stationary. The coulter assembly stays perpendicular when the bar is raised; no individual coulter depth adjustment is needed. The tank is mounted lengthwise for improved visibility during transport.

The NPX2800 is designed to maintain constant tongue weight whether the tank is loaded or empty, and the pressure gauge is easily visible from the tractor seat. Choose a tank capacity of either 500, 850 or 1,000 gallons to best fit your operation.



The NPX2800 1300 gallon unit sidedresses liquid fertilizer faster with a wider application width and a larger volume capacity. This unit features three working widths and can accommodate a wide variety of row spacings. The coulter bar and ground drive are mounted in front of the tank for excellent visibility, and the active hydraulic system maintains down force to keep coulters at the desired operating depth across the full width of the applicator – a key advantage over other competitive models.


The parallel linkage system raises and lowers the coulter bar while the tank remains stationary, and the wings raise slightly when making end-row turns for additional clearance.

The unit converts from 15 coulters for 16, 30 in. rows to 11 coulters for 12, 30 in. rows (and the 14 in. of space to the bottom of the coulter allows for greater crop clearance). The NPX2800 1300 gallon unit is designed to maintain constant and consistent tongue weight whether the tank is loaded or empty, and the pressure gauge is easily visible from the tractor seat.

The  $4\times8$  in. frame and hitch tubing combined with two ranks of  $4\times6$  in. tubing with diagonal bracing add strength and durability to the toolbar.

In addition, pin adjust gauge wheels allow for quick and easy wing depth adjustment to match the center section operating depth.

Large 420/80 R46 tires provide extra flotation, and the low (101 in.) and narrow (85 in.) tank provides for an optimal center of gravity and better rearward visibility for the operator. The solid formed steel sheet the tank rests on also distributes stress loads more evenly.





# Case IH NPX2800

The NPX2800 1,300-gallon unit follows ground contours up to  $6^{\circ}$  down and  $30^{\circ}$  up, providing for extra clearance on turns and flexibility when operating in the field. The Active Hydraulic System<sup>m</sup> provides 1000 lbs. of hydraulic pressure on the wing-fold cylinders to force coulters into the soil, and the pressure reducing/relieving valve maintains down pressure while allowing the wings to follow the contours.



- Sidedress up to 16 30" rows.
- Capable of accommodating multiple row spacings.
- 500, 850, 1,000, or 1,300-gallon tanks.
- Liquid coulter assemblies available with either knife or injector.
- Flashing and warning tail lamps standard.
- Folds for easy transport.
- Constant tongue weight, whether loaded or unloaded for better stability.
- Front hose stand keeps hoses and wires away from tractor hitch.
- All models accommodate 30", 36", 38" and 40" row spacing.
- Parallel linkage system raises and lowers the coulter bar while the tank remains stationary.

Nutri-Placer 2800 Sidedress Applicator Specifications				
MODELS	500 or 850 GALLON	1,300 GALLON		
Tank capacity	500 or 850 gallons (1893 or 3218 L)	1,300 gallons (4921 L)		
Coulters	7, 9, or 11 at 30 in. (76 cm) spacing	11, 13, or 15 at 30 in. (76 cm) spacing		
Working widths	17 ft. 6 in. – 27 ft. 6 in. (5.3 – 8.4 m)	27 ft. 6 in. – 37 ft. 6 in. (8.4 – 11.4 m)		
Transport dimensions	12 ft. 4 in. (3.8 m) width x 9 ft. 8 in. (3.0 m) height – max.	12 ft. 6 in. (3.8 m) width x 13 ft. (4.0 m) height		
Tire size	8-bolt hub with 14Lx16.1 12PR	10-bolt hub with 420/80R46		
Wheel spacing	Adjustable: 62, 72, 76, and 80 in. (157, 183, 193, and 203 cm) Fixed: 120 in. (305 cm)	Adjustable: 120,144, and 156 in. (305, 366, and 396 cm)		
Gauge wheels	NA	Pin adjust		
Frame tubing	4 x 4 in. (10 x 10 cm)	4x8 in. (10 $x$ 20 cm) frame & hitch; $4x6$ in. (10 $x$ 15 cm) toolbar		
Constant-balance tongue weight	< 1,000 lb. (454 kg) with 7 coulters, < 1,200 lb. (544 kg) with 11 coulters	< 2,500 lb. (1134 kg) with 15 coulters		
Clevis	Combination single or double	Combination single or double		
Ground drive	Dyna-Trak tire; stainless-steel drive chain; John Blue 1- or 2-piston pump	Dyna-Trak tire; stainless-steel drive chain; John Blue 2-piston pump		
Flashing & warning tail lamps	Standard	Standard		
Wash tank	NA	Standard		
Wing-fold hydraulics	Standard	Standard		
Active hydraulics	NA	Standard		

# Hiniker Nitro-Lert & Bull-Pull Hitch



NIRTO-LERT ALERTS THE OPERATOR:

- When a knife is plugged or partially blocked.
- When a manifold outlet is plugged or partially blocked.

Independent Free-Standing System

- In-cab bar graph display constantly monitors each manifold outlet.
- Audible alarm alerts operator of malfunction.
- User-friendly interface.

Call to order your Nitro-Lert today!



The vital union of your tractor and implement gets the attention it deserves.

- Eliminates backlash for precise control. No more jarring implement slams means less wear and tear on your tractor and yourself.
- Heavy duty for heavy loads. High-strength austempered ductile iron with heat-treated steel for superior wear, strength and durability.
- Easy installation.

A variety of implement mountings available for direct replacements of standard pintle hitches.

- •Increase the life of drawbars.
  Articulating join reduces drawbar and drawpin wear.
- Superior construction means more pulls for your money. The heat-treated grease-able ball joint works hard and lasts long.
- Precision hitch allows for more control.

  Allows for more control, especially with GPS navigation.

Black Ace has developed a better implement receiver hitch!





# VSN<sup>TM</sup> VISUAL GUIDANCE

The latest technology advancement from Raven, VSN™ transforms machine guidance through emerged crops. This patent-pending innovation utilizes a non-contact stereo vision camera to navigate crop rows, allowing the operator to focus on all other aspects of effective application control. Minimizing crop damage, covering more acres in a day and essentially providing an easier machine operation leads to a quick return on investment to maximize yield profitability.

### **How VSN Enhances Your Operation**

- Reduces operator fatigue
- Enhanced steering control and simple operation results in minimal crop damage and more acres covered in each day
- · Operates at high speeds, exceeding 20 mph
- Operates in challenging terrains, with demonstrated success in areas exceeding eight degrees of slope
- Maintains row guidance in crops from less than four inches to nearly full canopy
- Quick, one-time calibration with up to five saved profiles for easy crop transitions
- Proven in corn, soybeans





### Features & Benefits

- Enhanced machine control for sprayer efficacy
- Reduces operator fatigue and crop damage
- Uses state-of-the-art image sensor and processing technologies to deliver quick response rate and better control
- Tracks machine paths accurately to the actual planting vs. theoretical
- Allows machine ability to automatically adjust to planting inconsistencies or adjustments
- Enables faster vehicle speed
- Works in areas of limited GPS/GNSS coverage next to tree lines, ditches, hills, etc.
- Live video row overlays in CRX and ROS platforms
- In-field calibration
- ISO UT user interface, custom control widgets
- Slingshot® telematics and OTA software update support
- Pair with Viper® 4+ and RS1™ or SC1™ guidance





# Raven Viper 4+



### VIPER® 4+

Viper® 4+ integrates with Raven's full line of products into one networked platform that offers a capacitive touchscreen and an intuitive, tablet-style interface with swiping features and horizontal or vertical orientation.

Customize your Viper 4+ by user and machine

- it's color blind which means it works with equipment of every brand. Easy job set-up, fewer touches, and greater efficiency allow for extraordinary data management capabilities.

### What's New:

- Faster boot-up time approximately 30 seconds
- Capacitive touchscreen versus a resistive screen
- Screen up to 3 times brighter with improved peripheral viewing
- Ignition switch start-up and boot-down
- Built-in-self-test capabilities to help identify software or hardware issues with the unit itself

### **RAVEN OPERATING SOFTWARE (ROS)**

Raven Operating Software (ROS) gives operators

the ability to customize screen layouts to fit your application and other user preferences. Grower, farm, and field file structures help ensure you get the data you need in an organized and meaningful manner. Machine and product profiles offer even further customizing, making the Viper 4+ the perfect match for each unique operation and user.

### SLINGSHOT® READY

RAVEN

Powered by Raven Operating Software and a high-speed processor, Viper 4+ harnesses the power of Slingshot for outstanding data management functionality and the ability to wirelessly update your field computer software. You get powerful tools for gathering, tracking and reporting. Getting the data you need, organizing it and turning it into meaningful information is faster and easier. And Slingshot gives you access to live remote support from Raven's team of experts.



# Raven CR7 & SlingShot

The latest innovation from Raven is the CR7 - a 7" lightweight, scalable field computer with a simplified widget concept. The CR7 contains ISO VT and Task Controller capabilities, making this mighty unit a plug-and-play option for building an affordable system. Pair the CR7 with a compatible GPS receiver and antenna to get all the benefits of Sligshot® file transfer and remote support, autosteer and quidance, AccuBoom™, Raven serial consoles, and sub-meter single frequency GPS and GLONASS.

### **Features & Benefits**

- · Simplified, customized widget layout
- Ability to access settings page from inside a job
- Map-based navigation
- Auto field boundaries keep you organized automatically
- Interactive field/job list and map view
- Slingshot-ready for file transfer, remote support, and OTA software updates
- Compatible w/ Raven AccuBoom, serial SCS consoles, & external lightbar support
- ISO Universal Terminal and Task Controller functionality via unlock
- Straight A-B, A plus heading, pivot, contour, and last pass guidance
- Compatible with autosteer products including SmarTrax and SmarTrax MD
- Sub-meter single frequency GPS and GLONASS (optional external)
- Scalable GPS (optional external)
- SLINGSHOT® READY

CR7



CR7 harnesses the power of Slingshot for outstanding data management functionality giving you powerful tools for gathering, tracking and reporting. Getting the data you need, organizing it and turning it into meaningful information is faster and easier. And Slingshot gives you access to live remote support from Raven's team of experts.

### **UTILIZE CR7 WITH THESE ENHANCEMENTS**

SmarTrax™ MD | SmarTrax™ & SmarTrax™ RTK | AccuBoom™ Slingshot® file transfer and remote support | Raven ISO Product Control



The Slingshot platform is the backbone of our efficiency-enhancing portfolio. Combining our software capabilities and high-quality hardware allows us to create a Connected Workflow™that syncs operations from the office to the field. And, that gives you the ability to see your business differently and find new ways to run it even better than before.

Ag retailers are finding 20% efficiencies gained when they use the Slingshot platform with Raven's solutions in the cab. The ability to connect the office to the field while monitoring the support equipment required to bring that system together is paying dividends. Everything across the operation runs more smoothly by using technology to increase effectiveness and reduce variability across day-to-day activities.

No longer do you have to wonder about the key variables impacting your performance such as work time, idle time and transit time. With Raven's integrated system, you can quickly analyze and address these figures and manage your fleet and business in real-time.







## Raven Rate Control Module

# **RAVEN RATE CONTROL MODULE (RCM)**

The RCM uses Raven's innovative control algorithms to make it the most precise application controller on the market today. It fits a variety of applications—up to five product liquid and granular control, NH₃ (including AccuFlow™ HP+), air cart and generic applicators. Sixteen-section control eliminates expensive skips and overlaps for all phases of your operation, from spraying to NH₃, and fertilizer application to planting.

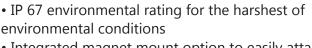
The RCM is incredibly user friendly. We've simplified the setup, introduced integrated help content, and added advanced diagnostic information to quickly identify issues and reduce costly downtime. Customized user interfaces give the operator the flexibility to see and control what fits their needs, and configurable machine profiles allow the RCM to easily move between machines and implements without re-setting machine configurations. The RCM is compatible with many ISOBUS virtual terminals on the market, including the Viper® 4 and Viper® 4+ and CR7 from Raven.

### The Raven Rate Control Module is AEF Certified

- Designed to ensure compatibility between ISOBUS products from different manufacturers
- Proves that a specific product complies to ISO 11783 and the additional AEF Guidelines

#### **Features & Benefits**

- Liquid, NH<sub>3</sub> and dry applications
- Easily navigate and manage multiple products, tallies, and sensor data
- Diagnostic tests and reading to easily calibrate, tune, and troubleshoot system
- Diagnostic tri-color LED indicators reflecting power, system and connectivity status
- Compatible with ISOBUS Virtual Terminal and Task Controllers



• Integrated magnet mount option to easily attach and detach with any metal frame

 Dynamically configure run screen based on operator preferences to show most relevant data during operation

• Customizeable user interface provides flexibility to control the specific product needs and/or move between machines and implements w/o re-setting machine configurations





## Raven Hawkeye 2

## **HAWKEYE 2 NOZZLE CONTROL**

The most precise nozzle control system, Hawkeye® 2 ensures accurate droplet coverage up to 2.5 times more accurate out of the tip than comparable systems. It provides consistency across the boom which ensures precise droplet coverage, optimizing input costs. And Raven's legacy of performance and support means less downtime and more acres covered in a day.

The next generation nozzle control valve (NCV) builds upon the previous system: individual nozzle control reduces skips and overlaps; consistent droplet rate and size reduces drift and increases application quality; and turn compensation minimizes over and under application, achieving the ideal application rate across the boom.

### **Features & Benefits**

**NEXT GENERATION NOZZLE CONTROL** 

- Over 17% increased flow per nozzle
- Support up to 192 nozzles or 192 virtual sections
- Over 70% reduction of power consumption per nozzle
- IP69k rating per NCV

#### OPTIMIZABLE OPERATING RANGE

• Increased operating pressure of 10 to 120 psi

# RAVEN

#### **ENHANCED DIAGNOSTICS**

- Independent feedback loop to RCM
- Simplified LED light on NCV lets you know when there's an issue
- Blockage Detection per nozzle

#### **EXCLUSIVE CABLING IMPROVES PERFORMANCE**

- Increased durability, power reduction, diagnostic abilities
- · Over-molded connection provides UV protection and strain relief

# SCALABLE OFFERING GROWS WITH YOUR OPERATION HAWKEYE 2 BASE

- PWM enabled with 16 virtual sections
- Turn Compensation
- Blockage Detection (go/no-go)

### HAWKEYE 2 PREMIUM

 Individual Nozzle Control up to 192 virtual sections when paired with compatible VT

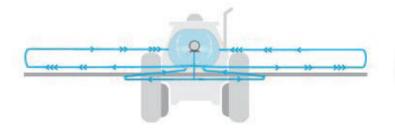


Without Hawkeye



# **Raven Boom Systems**

## **BOOM RECIRCULATION™ SYSTEM**





#### **Boom Recirculation**

Boom Recirculation uses add-on hardware to aid in efficient clean out of the boom and plumbing system. By circulating liquid from the outside tip of the boom and back to the center section, product settling is reduced and waste is eliminated.

#### **Boom Prime**

Boom Prime prepares each individual nozzle, beginning on the outside of the boom. Nozzles are opened in timed sections, each one purging remaining chemical before moving down to the next section on the boom until boom priming is complete.

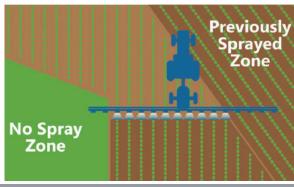
## **ACCUBOOM™**

Greater fuel and chemical savings, faster spraying times, ease-of-operation and more accurate spraying all add up quickly to improve your return on investment each and every season. Dollar for dollar, AccuBoom offers the fastest payback in precision ag equipment. AccuBoom automatic section control is your best protection against rising input costs.

#### **Features & Benefits**

- Automatic on-off control for up to 10 sections
- Eliminate costly skips and overlaps
- Adjustable look ahead function lets you adjust settings easily for the overlap you choose
- Speed compensation function accounts for how fast you are driving and ensures properly timed shutoff

• Opt. remote control to help check nozzles quickly



## **AUTOBOOM® XRT**

Raven's latest advancement in boom control is AutoBoom XRT. Industry-leading radar sensor technology uses simultaneous ground and canopy detection to maintain optimal spray height for maximum product efficacy.

Pressure-based control allows for smooth movement and quicker reaction time while center rack stability technology with optional dampers gives the operator complete control, maximizing boom life.

#### **Features & Benefits**

- Full boom management solution maintains optimal spray height for maximum product efficacy
- Radar sensor technology
- Center rack stability technology with optional dampers
- Faster Sampling and Update Rates than standard ISO
- AutoBoom
- ISOBUS compatible



# Raven RS1 | SC1 Steering

## RS1™

Incredible accuracy at both high and low speeds with quick line acquire improves efficiency and gives you the power to cover more acres in a day. Best-in-class diagnostics gather machine performance data while you work, alerting Raven of issues and connecting you to support as you need it. The unit is designed with a simple set up and integrated help guides, enhanced further by Slingshot - providing remote support, file transfer, OTA software updates and fleet management and logistics.

### **Features & Benefits**

- Enhanced Steering Performance in a wide range of terrain
- Enhanced 3D compensation for rugged terrain
- Wide Temperature Range for Inertial Sensors (-40 to 70 deg. C)
- Simplified Field Calibration Procedure
- Fully Scalable GPS Solution
- Enhanced Diagnostics and Health Tests
- Remote Service Support (OTA Updates, Remote Service, Telematics)
- Multiple Methods of System Connectivity (Cellular, WiFi, Ethernet)
- Serial GPS Output (NMEA 0183) or Radar Output
- Compatible with ISOBUS 11783 Curvature Messages for both ISO Steer Ready and Raven Aftermarket Steering Controllers



Designed to provide cutting-edge, hands-free machine steering with incredible accuracy at both low and high speeds up to 29 mph. Coupled with a Raven field computer and GPS solution of your choice, SC1 is designed to provide cutting-edge, hands-free machine steering. Incredible accuracy at both low and high speeds up to 29 mph with quick line acquire improves efficiency and gives you the power to cover more acres in a day.

#### **Features & Benefits**

- Single product node footprint with temperature compensated interials
- Similar functionality and user interface to RS1
- Installs in cab out of site with direct interface for ISO valve
- Enhanced steering performance with incredible accuracy up to 29 mph
- Machine-specific tune sets
- Utilizes external GPS/GNSS with Raven 500S, 600S, or third party GPS
- Utilizes internal Viper4(+) GPS/GNSS
- Ability to upgrade to Slingshot with additional hardware or GPS/GNSS solution
- Compatible with ISOBUS 11783 Curvature Messages for both ISO Steer-Ready and Raven aftermarket steering controllers
- Ability to configure third-party radio on field computer; tested and supported solutions include 450/900 Mhz AG715 radios; additional radio configurations may be compatible but require additional validation



# DirecSteer | Sidekick Pro Direct Injection

## RAVEN DIRECSTEER™

DirecSteer is Raven's most intuitive retrofit autosteer solution for tractors and self-propelled farm machines. Its electric drive packs high torque and silent operation into a cost-competitive, easy-to-install unit for all equipment brands. DirecSteer is a smart motor-based solution with built-in intelligence. Electrical current and torque are measured and controlled internally

#### **Features & Benefits**

- · High-torque electric-drive motor
- Easy to install and transfer between machines
- Silent operation
- Scalable from sub-meter to sub-inch precision
- Consistent in all field conditions
- Allows for manual steering
- Compatible with all major equipment brands
- Affordable solution that drives you forward on your Path to Autonomy



## SIDEKICK PRO DIRECT INJECTION

The Sidekick Pro™ direct injection system sets a new standard for chemical applications of every type, with unprecedented precision, savings, and safety. No tank mixing required and with the industry's first automatic calibration feature, you're ready to go in minutes. Utilize Rinse Assist to automatically flush the pump quickly and thoroughly. The whole system is amazingly simple and pays off with greater precision, higher yields and unrivaled efficiency.

#### **Sidekick Pro Features & Benefits:**

- High resolution encoder that provides smoother pump control and exceptional lock on target rate technology
- Remote closed-system calibration, eliminating the need for calibration catch tests and exposure to chemicals
- Compatibility with additives that reduce maintenance on your application system
- Automatic priming feature and real-time diagnostics
- Raven CAN/ISO/ICD compartable pumps
- Pump options
  - Low volume pump with capacity of 1-40 ounces per minute
  - High volume pump with capacity of 5-200 ounces per minute

RINSE ASSIST FOR DIRECT INJECTION

Automatic rinse system that can clean the chemical out with the push of a button



# 700S Receiver | SCS Control Consoles

## 700S™ RECEIVER

The 700S is a fully scalable GNSS smart antenna that comes standard with GLONASS and Autonomous dual-frequency GL1DE™. Receive the full benefits of 700S through a simple upgrade into GS and RTK corrections to enhance the performance of your entire precision suite of technology. Upgrading to Satellite GS corrections will enhance the performance of your steering system, as well as variable rate applications, planter and seeder controls, AccuBoom™ section control and Hawkeye® nozzle control.



## **Need Assistance?**

If you need technical support for your Raven Control systems, give our team a call.

With over 50 years of precision ag experience, our team has the knowledge and capability to handle our Raven troubleshooting calls.

800-747-8300

## SCS CONTROL CONSOLES

Raven spray control systems (SCS) have been setting the standard for outstanding performance and everyday reliability and operation for more than three decades. That same measure of excellence continues today in our full line of SCS consoles, specially designed to match your application needs reliably and economically.

Whether you start small or are looking for a spray console with more performance capability, you're sure to find it in our product guide below. And when you're ready for the next step, Raven has a multi-function field computer with your name on it and a simple way to help you make the transition with our handy Switch Pro control console.

#### **Standard SCS Console Features**

- Simple operation
- Low-limit function
- Digital boom pressure read-out
- Supports a variety of Flow Meters and Control Valves
- Audible alarms
- Self-test function
- Rate bump features





Raven invented speed compensated rate control in 1978.





# Raven Accu-Flow NH<sub>3</sub> Control Systems

Raven has raised NH<sub>3</sub> application technology to new levels of performance with the AccuFlow Vortex cooler and AccuFlow HP (high performance) Plus. Both models use super cooling technology to stabilize NH<sub>3</sub> as a liquid for superior accuracy and control.

Paired with your Raven control system, AccuFlow Vortex super cooling NH₃ technology replaces the dual cooler system to give you superior accuracy and control over your applications for higher yields, less waste and lower input costs.



- Reduced from 50+ fittings in older dual cooler system to less than 30 fittings for the Vortex cooler
- Gruv-lock couplings
  - Easier maintenance of the Flow Meter
  - Less than 10 min to remove and re-install flow meter
  - Only a single socket \%" wrench required
- Safety bleed down circuit
  - Positioned at the front of the toolbar and empties into the vapor lines
  - Additional needle valve for bleed down at the flow meter
  - Operator is removed from the point of exhaust
- Faster bleed down 30 minutes or less for full bleed down
  - Refrigerant Line Y-Strainer
  - ½" strainer placed in the refrigerant or coolant line designed to catch debris before it can reach the orifice of the cooler

## The High Performance Difference

AccuFlow Vortex 1"	30 GPM*
AccuFlow Vortex 1½"	50 GPM*
AccuFlow HP Plus w/ Vortex	80 GPM*

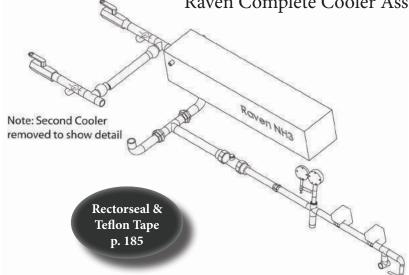
<sup>\*</sup> Systems were tested at 40° F and 60 tank PSI.





# Raven Accu-Flow Parts Breakdown



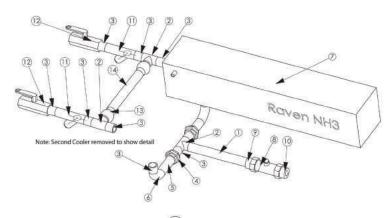


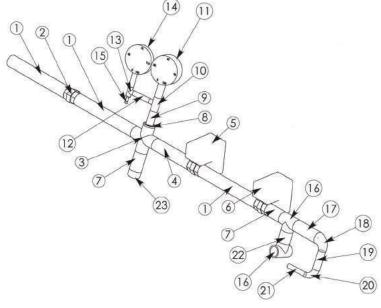


Raven Cooler Bracket 107-0171-063

## Raven Cooler Assembly

Item #	Qty.	Part #	Description
1	1	XHNIP125-12	1.25" x 12" Pipe Nipple
2	3	XHTEE125	1.25"Tee
3	10	XHNIP125-CN	1.25" x CN Pipe Nipple
4	2	XHUN125	1.25" Union
5	2	XHNIP125-4	1.25" x 4" Pipe Nipple
6	2	XHEL125-90	1.25" Elbow 90 Degree
7	2	RV063-0172-877	Raven Super Cooler
8	1	RV063-0171-666	Raven 60s Flowmeter
9	1	XHRB150-125	1.5" x 1.25" Reducing Bushing
10	1	XHRB150-100	1.5" x 1" Reducing Bushing
11	2	RV333-9000-025	1.25" Strainer With Magnet
12	2	RV019-0159-245	1.25" Valve With Rope Hole
13	2	15081007	1.25" Swivel
14	1	GF125-0015	1.25" x 15" NH₃ Hose
-	1	RV219-0000-027	1.25" Union Gasket (Teflon)
-	1	RV117-0171-353	HP Pump Seal Kit
-	1	RV117-0171-354	Hyd. Motor Seal Kit
			•

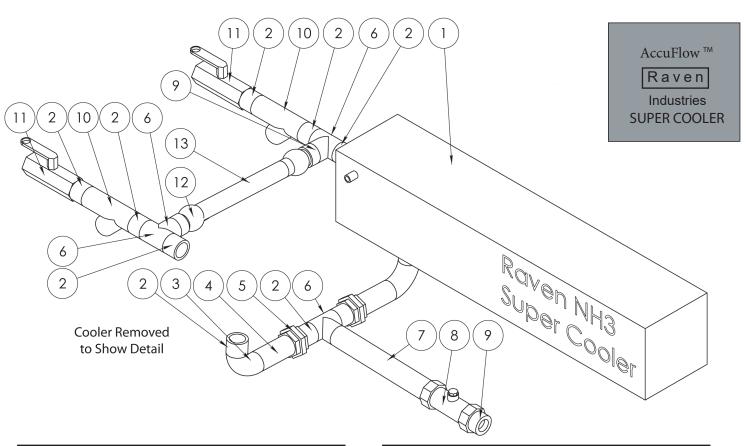




## Raven Valve Assembly

T. "	0.	D	D
Item #	Qty.	Part #	Description
1	3	XHNIP100-8	1" x 8" Pipe Nipple
2	1	XHUN100	1" Union
3	1	XHCR100	1" Cross
4	1	XHNIP100-5	1" x 5" Pipe Nipple
5	1	RV063-0172-977	Raven Control Valve
6	1	RV063-0172-978	Raven On/Off Valve
7	1	XHNIP100-2	1" x 2" Pipe Nipple
8	1	XHRB100-050	1" x .5" Reducing Bushing
9	1	XHNIP050-CN	.5" x Close Pipe Nipple
10	1	RV333-0004-009	.5" x .5" x .25" Tee
11	1	RV417-0001-009	Raven Temp Gauge
12	1	XHNIP025-2	.25" x 2" Pipe Nipple
13	1	XHTEE025	.25"Tee
14	1	AG150	150# PSI Gauge
15	1	S111410	.25" Bleeder
16	2	XHTEE100	1"Tee
17	1	XHNIP100-3	1" x 3" Pipe Nipple
18	1	XHPLUG100	1" Plug
19	1	RV333-0005-010	1' X .5" Reducing Elbow
20	1	XHNIP050-	2.5" x 2" Pipe Nipple
21	1	RV333-0005-009	.5" x .25" Reducing Elbow
22	1	CA-1132	.25" Hose Barb
23	1	XHNIP100-CN	1"x Close Pipe Nipple

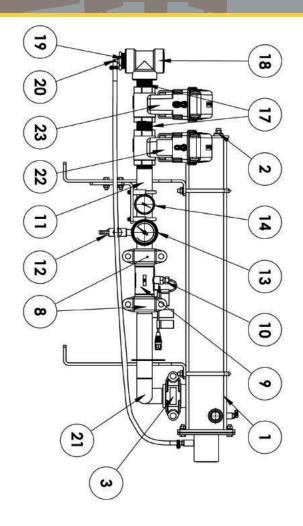
# Raven Accu-Flow Parts Breakdown

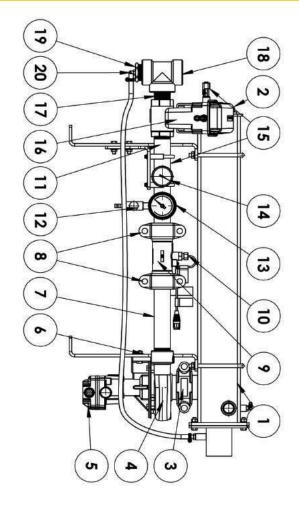


	1 ½" AccuFlow Cooler			
Item No.	o. Part No. Description Qty		Qty.	
1	RV063-0173-314	Raven Super Cooler	2	
2	XHNIP150-CN	1.5" X CN Pipe Nipple	10	
3	XHEL150-90	1.5" Elbow 90 Degree	2	
4	XHNIP150-4	1.5" X 4" Pipe Nipple	2	
5	XHUN150	1.5" Union	2	
6	XHTEE150	1.5"Tee	3	
7	XHNIP150-12	1.5" X 12" Pipe Nipple	1	
8	RV063-0171-666	Raven 60s Flowmeter	1	
9	XHRB150-125	1.5" X 1.25" Reducing Bushing	3	
10	RV063-0173-312	1.5" Strainer with Magnet	2	
11	RV019-0159-571	1.5" Valve with Rope Hole	2	
12	15081007	1.25" Hose Swivel	2	
13	GF125-0015	1.25″ x 15″ NH₃ Hose	1	

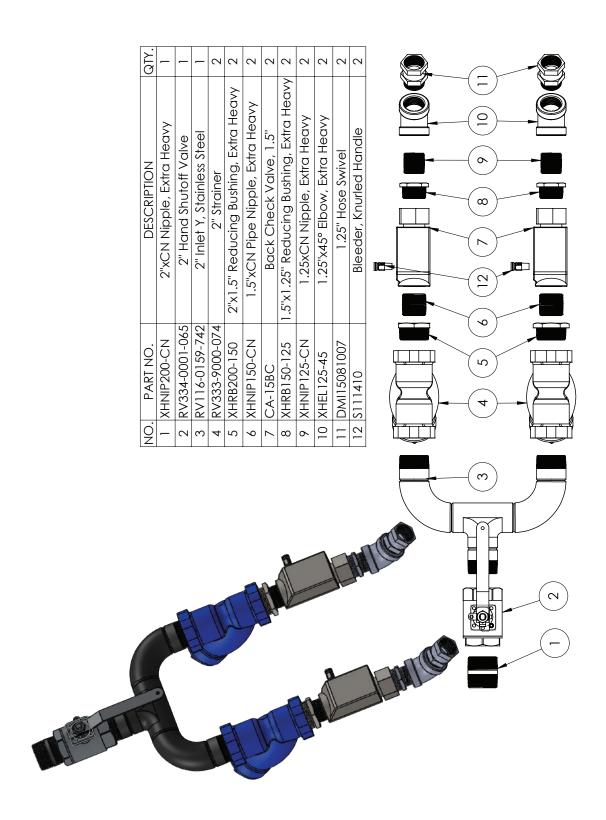
1 ½" Plumbing			
Item No.	Part No.	Description	Qty.
1	XHNIP125-8	1.25" x 8" Pipe Nipple	3
2	XHUN125	1.25" Union	1
3	XHNIP125-6	1.25" x 6" Pipe Nipple	1
4	RV063-0173-202	Raven Control Valve	1
5	RV063-0173-203	Raven On/Off Valve	1
6	XHNIP125-2	1.25" x 2" Pipe Nipple	1
7	XHTEE125	1.25″Tee	3
8	XHNIP125-CN	1.25" x CN Pipe Nipple	1
9	XHEB125-050	1.25" x 5" Reducing Bushing	2
10	XHNIP050-2	.5" x 2" Pipe Nipple	2
11	XHEL050-90	XHEL050-90	1
12	XHTEE050	.5″Tee	1
13	RV333-0002-006	.25" x 3.75" Hose Barb	2
14	XHNIP050-1.5	.5" x 1.5" Pipe Nipple	1
15	RV333-0004-009	.5" x .5" x .25"Tee	1
16	RV417-001-009	Raven Temp Gauge	1
17	XHNIP025-2	.25" x 2" Pipe Nipple	1
18	XHCR025	.25" Cross	1
19	AG150	150# PSI Gauge	1
20	XHPLUG025	.25" Plug	1
21	SII1410	.25" Bleeder	1

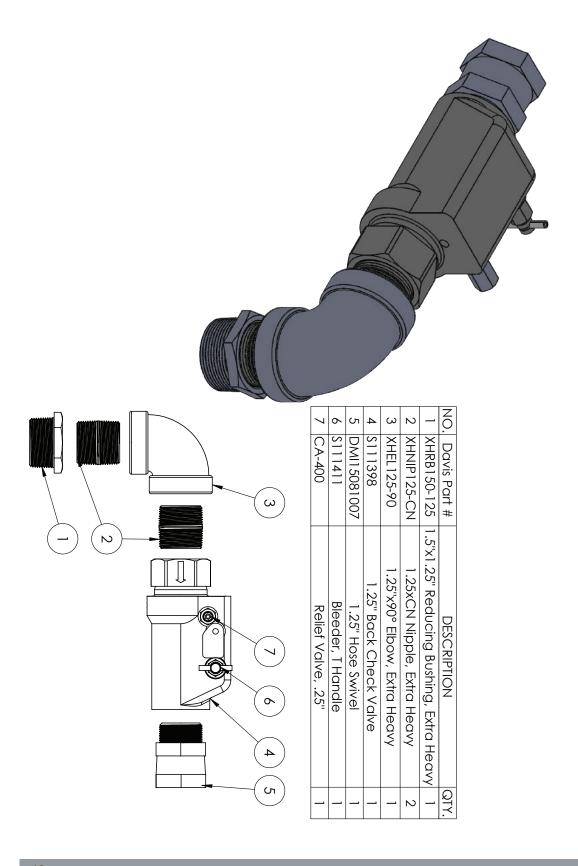
# Raven Vortex Breakdown

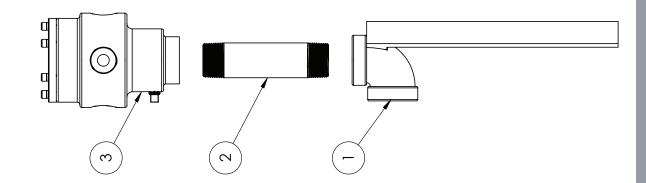




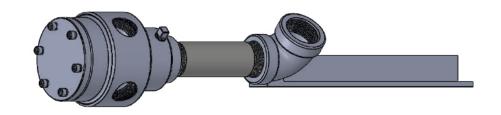
-	Address only the	111001 0001 000	
	Valve Only 1.5"	RV334-0001-066	<b>1</b> //
_	On/Off Valve Motor Only**	RV063-0173-664	æ
1	On/Off Valve 1.5"**	RV063-0173-668	23
ь	Valve Only 1.5"	RV334-0001-066	15
1	Control Valve Motor Only**	RV063-0173-664	2
	Control Valve 1.5"**	RV063-0173-667	22
1	Cooler Outlet Manifold**	RV116-0159-752	21
_	Hose Barb 90°.25 x .375 Hose	PPHB025/038SS-90	20
	Reducting Bushing 1.5" x .25"	XHRB150-025	19
	Tee 1.5"	XHTEE150	18
	Nipple 1.5" x Close	XHNIP150-CN	17
	Valve Only 1.5"	RV334-0001-066	180
	Fast Valve Motor Only*	RV063-0173-666	£2
ш	Fast Valve Assembly 1.5"*	RV063-0173-626	16
2	Pressure Transducer, Deutsch*	RV422-0000-119	10
2	Pressure Transducer, MetriPack*	RV422-0000-090	15
1	Pressure Gauge	RV417-0001-030	14
	Temp Gauge	RV417-0001-031	13
1	.25" Bleed Valve	S118203	12
ь	Gauge Tree Manifold 1.5"	RV116-0159-743	11
	Flowmeter Sensor	RV063-0171-669	10
ш	RFM 60SG Parts Kit	RV117-0171-590	20
	RFM 60SG NH3 Flowmeter, Gruv-Lok	RV063-0173-618	9
2	Coupling Gasket, 2" x 1.5"	RV219-0003-267	51
	Coupling, Grov-Lok 2" x 1.5"	RV333-0006-032	00
	Pipe Nipple, Gruv-Lok*	RV019-0159-591	7
	HP+PWM Hyd Valve*	RV334-0001-042	6
_	HP+ Hyd Motor Seal Kit*	RV117-0171-576	
1	HP+ Hyd Motor*	RV416-8000-005	5
	HP+ NH3 Boost Pump Seal Kit*	RV117-0171-577	20
1	HP+ NH3 Boost Pump*	RV416-1001-010	4
ш	Coupling Gasket, 2.5"	RV219-0003-266	108.15
1	Coupling, Grov-Lok 2.5"	RV333-0006-031	ω
1	Relief Valve	CA400	2
1	Vortex Cooler Seal Kit	RV117-0171-591	
	Cooler Assembly, Vortex	RV063-0173-663	ш



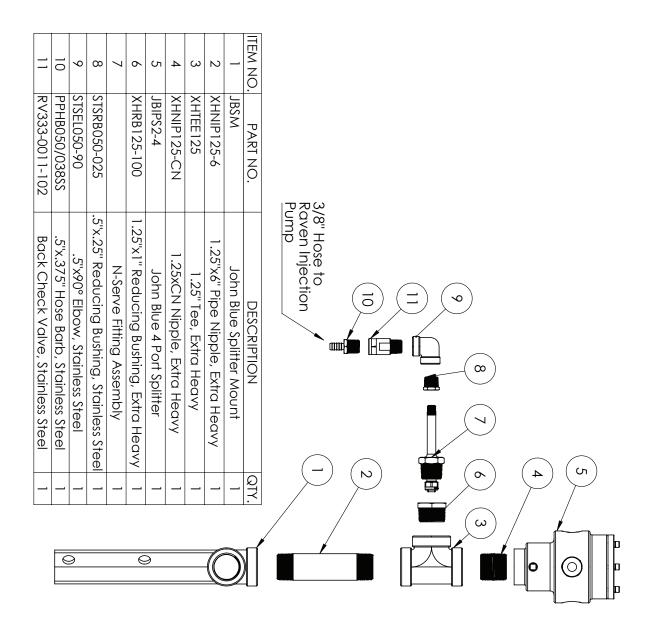


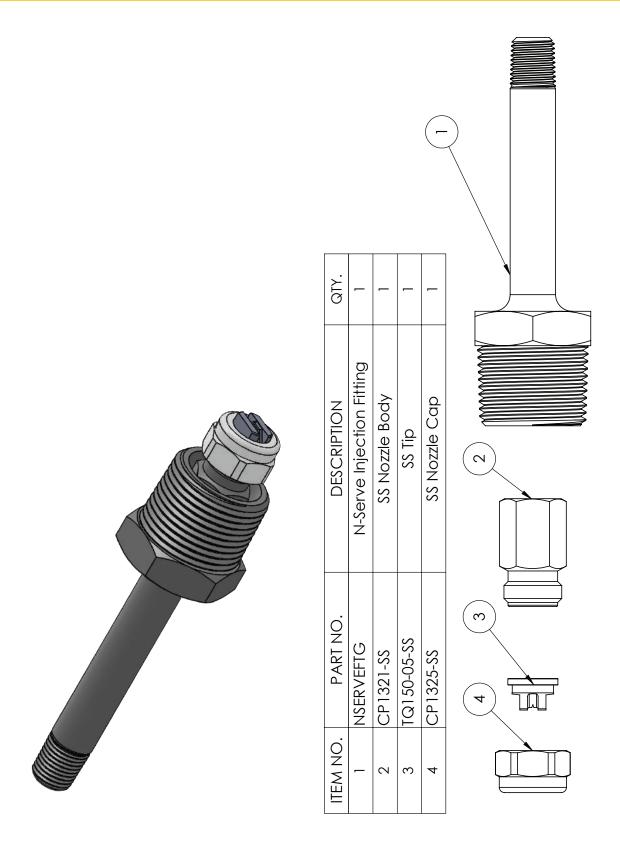


ON	PART NO.	DESCRIPTION	QTY.
-	JBSM	John Blue Splitter Mount	-
2	XHNIP125-6	1.25"x6" Pipe Nipple, Extra Heavy	-
3	JBIPS2-4	John Blue 4 Port Splitter	l

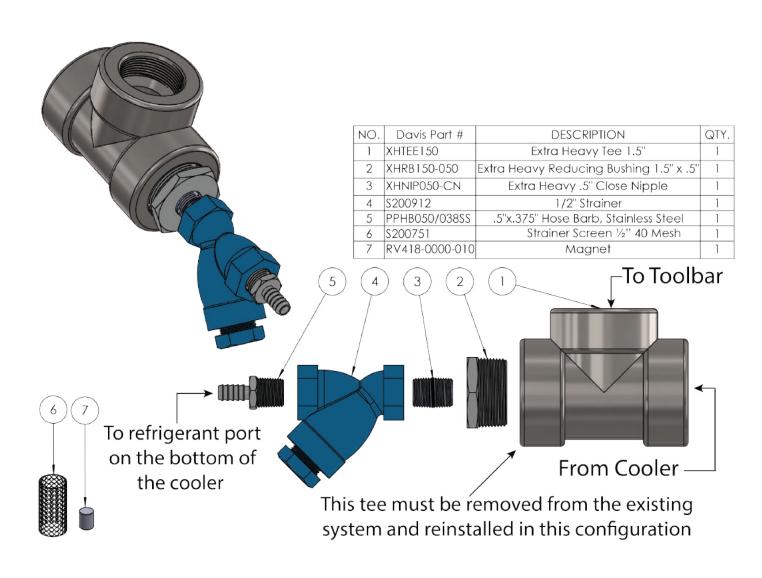


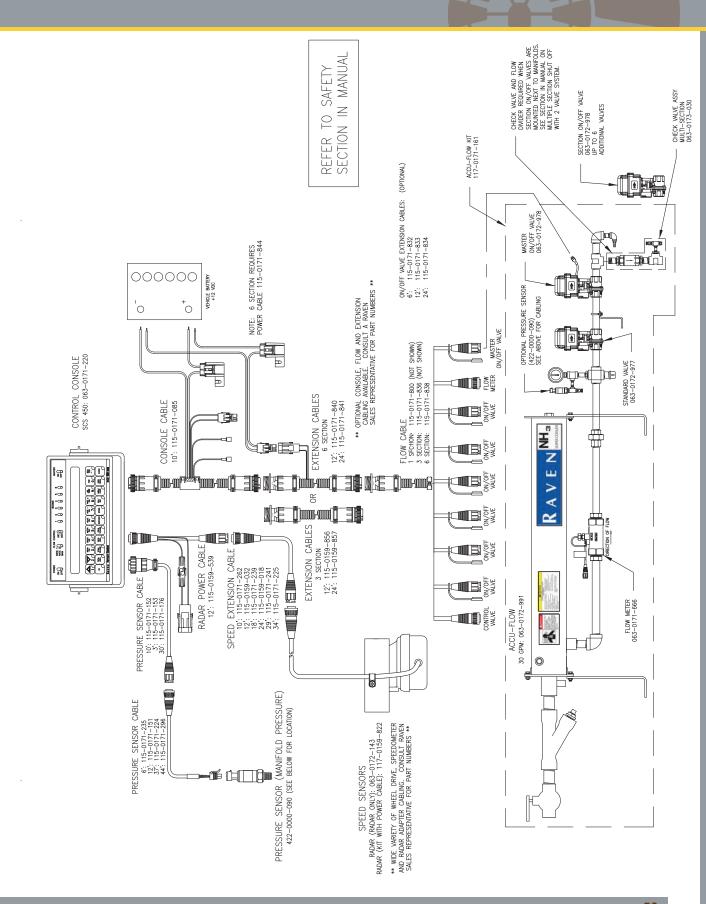




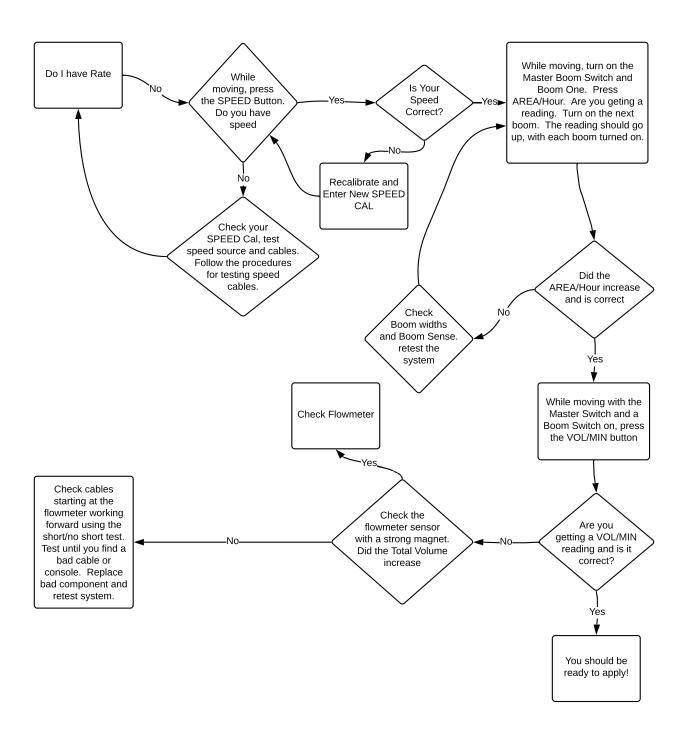


# Raven Refrigerant Line Strainer





# Raven "No Rate" Flowchart



SCS440/450 NH <sub>3</sub> & Cabling			
SCS 450 Console	RV063-0171-220		
SCS 440/450 Console Bracket	RV106-0159-437		
SCS 440/450 Console Bracket Knobs	RV106-0159-438		
SCS 440/450 Console Cable	RV115-0171-085		
SCS 440/450 Flow Cable Single Section	RV115-0171-800		
SCS 440/450 Flow Cable Three Section	RV115-0171-836		
SCS 440/450 Flow Extension Cable 12'	RV115-0159-856		
SCS 440/450 Flow Extension Cable 24'	RV115-0159-857		
Adapter Cable for New Flow Cable to Old Control Valve	RV115-0171-857		
Adapter Cable for New Flow Cable to Old On/Off Valve	RV115-0171-856		
Adapter Cable for Old Flow Cable to New Control Valve	RV115-0171-807		
Adapter Cable for Old Flow Cable to New On/Off Valve	RV115-0171-808		
On/Off Valve Extension Cable 6'	RV115-0171-832		
On/Off Valve Extension Cable 12'	RV115-0171-833		
On/Off Valve Extension Cable 24'	RV115-0171-834		
Suction Cup Mount 4½"	WPGLJ45AMC		

AccuFlow Cooler Kits			
Raven AccuFlow Vortex HP+ w/ Fast Valve, Dual Inlet, SS	RV117-0171-714		
Raven AccuFlow Vortex w/ Fast Valve, Dual Inlet, SS	RV117-0171-715		
Raven AccuFlow Vortex w/ Dual Valves, Dual Inlet, SS	RV117-0171-716		
Raven AccuFlow Vortex w/ Fast Valve, Single Inlet, SS	RV117-0171-717		
Raven AccuFlow Vortex w/ Dual Valves, Single Inlet, SS	RV117-0171-718		
Raven AccuFlow Vortex w/ Dual Valves, Dual Reverse Inlet, SS	RV117-0171-720		
Raven AccuFlow 1" Vortex w/ Dual Valves, Dual Inlet, SS	RV117-0171-730		

Non-Vortex Valves and Motors		
Control Motor Assembly (1" or 11/4")	RV063-0173-206	
Control Valve 1"	RV063-0173-877	
On/Off Motor Assembly (1" or 11/4")	RV063-0173-207	
On/Off Valve 1"	RV063-0173-876	
Fast Valve 1"	RV063-0173-878	
Fast Valve Motor Assembly	RV063-0172-982	
Valve Only 1"	RV117-0171-686	
Adapter bracket for Raven Motor to Continental Valve	CA-BVT-RMB	
Continental Full Port Valve 11/4"	CA-BVT-125	

Non-Vortex Flowmeter		
Flowmeter 1½" SS	RV063-0173-867	
Flowmeter Rebuilt Kit for RFM60, 60SG	RV117-0171-590	
Flowmeter Sensor Standard	RV063-0171-669	
Flowmeter Sensor High Pulse	RV063-0172-004	

Non-Vortex AccuFlow Parts	
Cooler Seal Kit (Complete Kit)	RV117-0171-121
Cooler Square Gasket Only for New Style Coolers	RV219-0000-143
O Ring for Cooler (2 Needed)	RV219-0000-036
Strainer Complete 11/4"	RV333-9000-025
Strainer Gasket 11/4"	RV219-0000-091
Strainer Screen 11/4"	RV333-9000-032
Strainer Complete 1½"	RV063-0173-312
Strainer Gasket 1½"	RV219-0000-154
Strainer Gasket Thick 11/2"	YS12CITEFLON
Strainer Screen 1½"	RV333-9000-067
Strainer Magnet 11/4", 11/2", 2"	RV418-0000-001
NH <sub>3</sub> Temp Gauge	RV417-0001-009
Union Gasket 1¼"	RV219-0000-027
Union Gasket 1½"	RV219-0000-156
Union Gasket 1"	RV219-0000-076

SideKick Parts		
SideKick Balls for Solid Shaft	RV321-0000-380	
Sidekick Check Valve with Extreme Viton (1/2")	RV333-0011-102	
Sidekick Check Valve with Viton (%")	RV333-0011-078	
SideKick Console Cable	RV115-0171-130	
SideKick Exhaust Valve	RV063-0172-504	
SideKick Exhaust Valve with Pressure Sensor Port 1/4"	RV063-0173-310	
Sidekick Flow Sense Adapter Cable (New cable/Old Sensor)	RV115-0172-111	
Sidekick Flow Sense Adapter Cable (Old cable/New Sensor)	RV115-0172-110	
Sidekick Flow Sensor (Conxall/New style)	RV063-0173-492	
Sidekick Flow Sensor (Weatherpack/Old style)	RV063-0171-979	
SideKick High Volume Motor Only	RV063-0172-500	
SideKick Implement Cable	RV115-0171-138	
SideKick Intake Valve	RV063-0173-677	
SideKick Low Volume Motor Only	RV063-0172-527	
SideKick Motor Bearing	RV063-0172-501	
SideKick Piston	RV107-0172-467	
SideKick Pro High Volume Complete	RV063-0173-200	
SideKick Pro ICD High Volume Complete	RV063-0173-781	
SideKick Pro ICD Low Volume Complete	RV063-0173-780	
SideKick Pro ISO High Volume Complete	RV063-0173-421	
SideKick Pro ISO Low Volume Complete	RV063-0173-420	
SideKick Pro Low Volume Complete	RV063-0173-201	
SideKick Pump Head	RV107-0171-526	
SideKick Pump Only	RV063-0172-924	
SideKick Pump Seal Kit	RV117-0159-987	
SideKick Solid Shaft	RV063-0173-398	
SideKick Tach Feedback Generator High Volume	RV063-0172-312	
SideKick Tach Feedback Generator Low Volume	RV063-0172-935	
SideKick Vacuum Switch	RV063-0171-035	

AccuFlow HP Parts				
AccuFlow HP Hyd Motor Seal Kit RV117-0171-354				
AccuFlow NH3 Pump (Hypro) ***No Longer Available***	RV416-1001-009			
AccuFlow NH <sub>3</sub> Pump Seal Kit (Hypro)	RV117-0171-353			

AccuFlow Vortex Valves & Motors			
Control Valve Complete 1½"	RV063-0173-667		
Control Valve Motor Assembly	RV063-0173-664		
Fast Valve Complete 11/2"	RV063-0173-626		
Fast Valve Motor Assembly	RV063-0173-666		
ON/Off Valve Complete 1½"	RV063-0173-668		
ON/Off Valve Motor Assembly	RV063-0173-665		
Valve Position Indicator Kit	RV117-0171-219		

AccuFlow Vortex Flow Meter			
Flowmeter Rebuilt Kit for RFM60, 60SG	RV117-0171-590		
Gruv-Lok Coupling with EPDM Gasket 2" x 1 ½"	RV333-0006-032		
Gruv-Lok EPDM Gasket Only	RV219-0003-267		
RFM 60SG Flowmeter	RV063-0173-869		

AccuFlow Vortex Parts			
Bleed Valve 1/4"	S111411		
Check Valve 11/2" SS	S111399/CA-15BC		
Gruv-Lok Coupling with EPDM Gasket 2"	RV333-0006-033		
Inlet Shut Off Valve 2"	RV063-0173-627		
Inlet Y-Manifold	RV116-0159-742		
Inlet Y-Manifold Kit 2"	RV117-0171-578		
NH <sub>3</sub> Pressure Gauge	RV417-0001-030		
NH <sub>3</sub> Temp Gauge	RV417-0001-031		
Pressure Transducer Adapter from Detutsch Cable to Metripak	RV115-0172-122		
Pressure Transducer with Round Metripak Connection	RV422-0000-090		
Pressure Transducer with Triangle Deutsch Connection	RV422-0000-119		
PWM Hydraulic Valve	RV334-0001-042		
Relief Valve	CA-400-C		
SS Vortex Cooler Assembly	RV063-0173-987		
Strainer ½" Strainer Assembly	RV063-0173-897		
Strainer ½" Complete Kit	RV117-0171-697		
Strainer ½" Gasket	RV219-0000-167		
Strainer ½" Magent	RV418-0000-010		
Strainer ½"" Screen	RV333-9000-076		
Strainer 2" 40 Mesh Strainer Screen	RV333-9000-071		
Strainer 2" Complete	RV063-0173-655		
Strainer 2" Gasket	RV219-0000-161		
Strainer Magnet 11/4", 11/2", 2"	RV418-0000-001		
Vortex Cooler Seal Kit	RV117-0171-591		

AccuFlow HP+ Parts			
HP+ Boost Bearings (2 Required) (Ace)	BAC-37		
HP+ Boost O'Ring (Ace)	BAC4A-E		
HP+ Boost O'Ring (Ace)	40169		
HP+ Boost Pump (Ace)	RV416-1001-010		
HP+ Boost Pump Seal (Ace)	BAC-75CE		
HP+ Boost Pump Seal Kit (Ace)	RV117-0171-577		
HP+ Hydraulic Motor Seal Kit	RV117-0171-576		

Raven CAN Parts			
Multi-Product Node	RV063-0173-236		
Node Cable 3 Section	RV115-0171-946		
Node Cable 6 Section	RV115-0171-947		

Raven ISO (Gen I) Parts			
ISO Product Control Node	RV063-0173-006		
Node Cable 3 Section	RV115-0171-946		
Node Cable 6 Section	RV115-0171-947		

Raven RCM Parts			
RCM Level 1 Kit (GEN III Cabling)	RV117-7100-002		
RCM Level 2 Kit (GEN III Cabling)	RV117-7100-003		
RCM Level 1	RV063-0173-941		
RCM Level 2	RV063-0173-756		
RCM Mounting Bracket Kit	RV117-0171-680		
RCM Magnet Mount Kit	RV117-0717-648		

Raven RCM GEN III Cabling			
Extension Cable 12' GEN III	RV115-7300-075		
Extension Cable 6' GEN III	RV115-7300-074		
Foot Switch	RV063-0173-080		
Foot Switch Cable 23' GEN III	RV115-0172-398		
IBIC to GEN III Cable (Hitch Cable) 20'	RV115-7300-118		
IBIC to GEN III Cable (Hitch Cable) 24'	RV115-7300-119		
RCM 47 Pin to 440 16 Pin Adapter	RV115-7347-012		
RCM AccuFlow Cable 3 Section GEN III	RV115-7347-005		
RCM Node Cable GEN III	RV115-7301-011		
SideKick Pro Cable GEN III	RV115-7301-016		

# Raven Valve Quick Reference Guide



Old style valve



New style valve

### 1" VALVES NEW STYLE

DESCRIPTION	COMPLETE ASSEMBLY	MOTOR ONLY	VALVE ONLY	SEAL KIT
1"CONTROL VALVE	RV063-0173-877	RV063-0173-664	RV334-0001-071	N/A
1"ON/OFF VALVE	RV063-0173-876	RV063-0173-665	RV334-0001-071	N/A
1" FAST VALVE	RV063-0173-878	RV063-0173-666	RV334-0001-071	N/A

### 1" VALVES

DESCRIPTION	COMPLETE ASSEMBLY (NLA)	MOTOR ONLY	VALVE ONLY	SEAL KIT
1"CONTROL VALVE	RV063-0172-977	RV063-0173-206	RV117-0171-686	RV117-0159-410
1"ON/OFF VALVE	RV063-0172-978	RV063-0173-207	RV117-0171-686	RV117-0159-410
1" FAST VALVE	RV063-0172-979	RV063-0172-982	RV117-0171-686	RV117-0159-410

### 1 1/4" VALVES

DESCRIPTION	COMPLETE ASSEMBLY (NLA)	MOTOR ONLY	VALVE ONLY	SEAL KIT
11/4" CONTROL VALVE	RV063-0173-202	RV063-0173-206	N/A	RV117-0171-355
11/4" ON/OFF VALVE	RV063-0173-203	RV063-0173-207	N/A	RV117-0171-355
11/4" FAST VALVE	RV063-0173-204	RV063-0173-982	N/A	RV117-0171-355

#### 1½" VALVES

DESCRIPTION	COMPLETE ASSEMBLY	MOTOR ONLY	VALVE ONLY	SEAL KIT
1½" CONTROL VALVE	RV063-0173-667	RV063-0173-664	RV334-0001-066	N/A
1½" ON/OFF VALVE	RV063-0173-668	RV063-0173-665	RV334-0001-066	N/A
1½" FAST VALVE	RV063-0173-626	RV063-0173-666	RV334-0001-066	N/A

### 1" VALVES RETROFIT KIT WITH 1 1/4" ADAPTERS

1" CONTROL VALVE w/PIPE ADAPTORS	RV117-0171-706
1"ON/OFF VALVE w/PIPE ADAPTORS	RV117-0171-705
1" FAST VALVE w/PIPE ADAPTORS	RV117-0171-707

# **Raven System Components**

## SkyTrak GPS Speed Sensor

Never Buy Another Radar Gun! The SkyTrak speed sensor brings the accuracy and ease of installation of a GPS receiver to equipment designed to measure speed pulses, such as automatic rate.

#### **Features & Benefits**

- Completely self-contained (GPS receiver, antenna, and velocity to pulses converter)
- Raven® 3-pin Radar Connector
- Micro-Trak® Connector
- Dickey-John radar 4-pin connector
- Channel GPS receiver

58.94 pulses / MPH (Can be used with all equipment that is compatible with radar type speed sensors)

0.1 MPH accuracy from 0.5 to 50 MPH (9 Hz update rate.)

• Surface, bracket, pipe, or magnetic mount

### **Physical Specifications**

- Enclosure: UV stable plastic, fully sealed
- Cable Length: 15 feet
- Power: 8 to 16 Volts, 0.1 Amps max.
- Size: 4.50 x 2.43
- $\bullet$  Operating Temp: -30 Deg. C to +65 Deg. C (-22 Deg. F to +140 Deg. F)

Part No.



5	5113593	Sky Trak
	OS-GPSM-R10-WHT	GPS Sensor

Description



Key	Part No.	Description
	VIC2125M	Vic2 X 11/4" Male Pipe (not pictured)
1	VIC2150F	Vic2 X 11/2" Female Pipe
2	VIC2150M	Vic2 X 11/2" Male Pipe
3	7401.150	Gruvlok Coupling w/ EPDM Gasket 1 1/2" x 1 1/2"
4	RV333-0006-032	Gruvlok Coupling w/ EPDM Gasket 2" x 1 1/2"

## NH<sub>3</sub> Flow Meters



Part No.	Description
063-0173-867	RFM-60S
063-0173-869	RFM-60SG Stainless Steel w/Gruvlok
117-0171-590	RFM60, 60S, 60SG Rebuild Kit
063-0171-669	Standard Pulse Flow Sensor
063-0172-004	High Pulse Flow Sensor
333-0006-032	Gruvlok Coupling with EPDM Gasket 2" x 1 ½"

### Raven 450 Console




Part No.	Description
063-0171-220	450 Console
106-0159-437	440/450 Bracket
106-0159-438	440/450 Knobs

### **Raven RCM**




Part No.	Description
117-7100-002	RCM Level 1

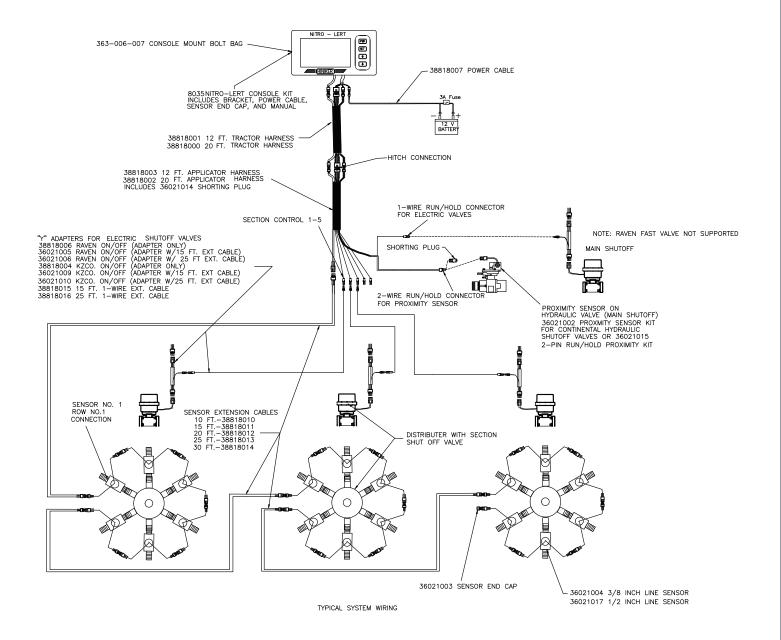
## Legacy Flowmeter w/NPT



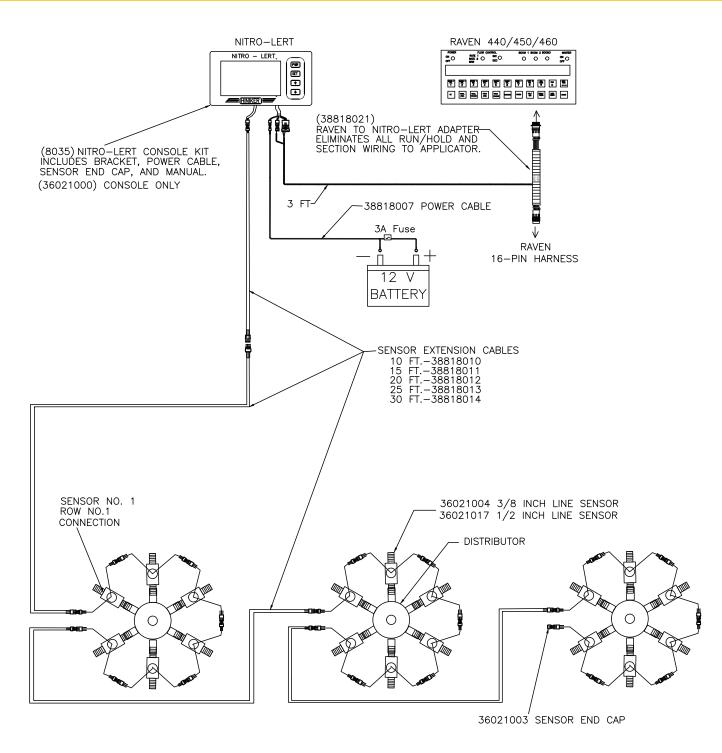
New Flowmeter w/Gruvlok



## Hiniker Nitro-Lert



# Hiniker Nitro-Lert



TYPICAL SYSTEM WIRING
NITRO-LERT TO RAVEN SCS 440/450/460